### **Missoula County** Midyear 2012

By Paul E. Polzin

**Director Emeritus Bureau of Business and Economic Research The University of Montana** 









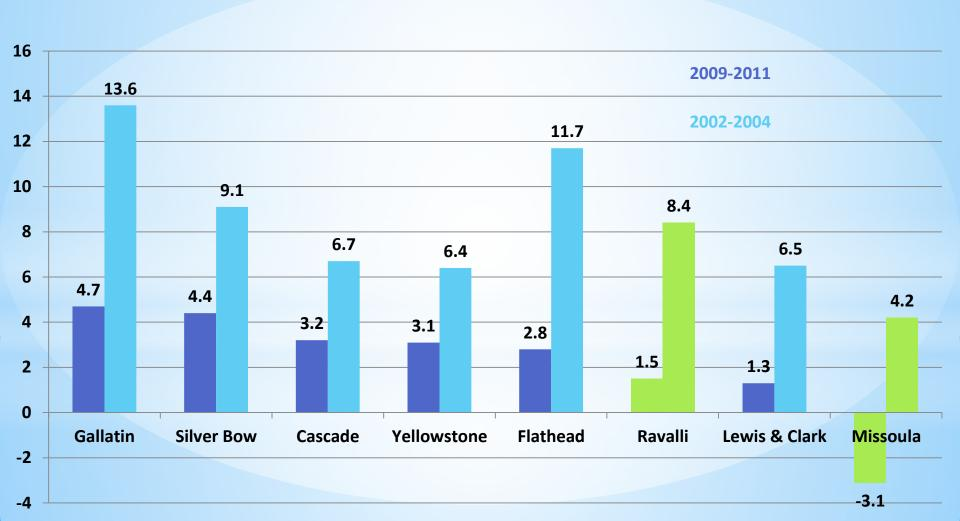








# Annual Percent Change In Nonfarm Earnings (in Constant Dollars)



















Non-Farm Employment and Inflation Adjusted Wages and Salaries, Seasonally Adjusted, Missoula County

#### Recession Trough, June 2009



















# Missoula's Economic Base 2009-2012

		<u>Feb. '12</u>	Aug. '12
Other	6%		
Nonresident Travel	<b>7</b> %	Some Recovery	Preliminary Data OK
Transportation	11%	Slow Growth	Strong Growth
Wood and paper	6%	Flat	✓
Federal Gov't	15%	Stable at Best	<b>✓</b>
Trade Center medical	15%	Reform?	Weak Discretionary Spending
Trade center retail, service	19%	Negative to Flat	Weak Retail
UM, Other State	21%	Pay freeze, increased research	Pay Freeze Ends
Construction		Not Before 2013	✓









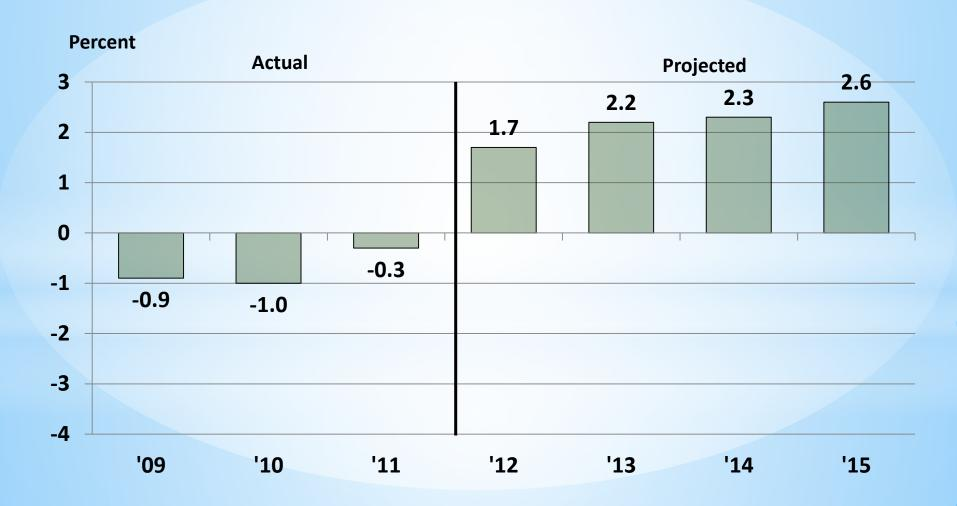








# Actual and Projected Change in Nonfarm Earnings, Missoula County, 2009-2015











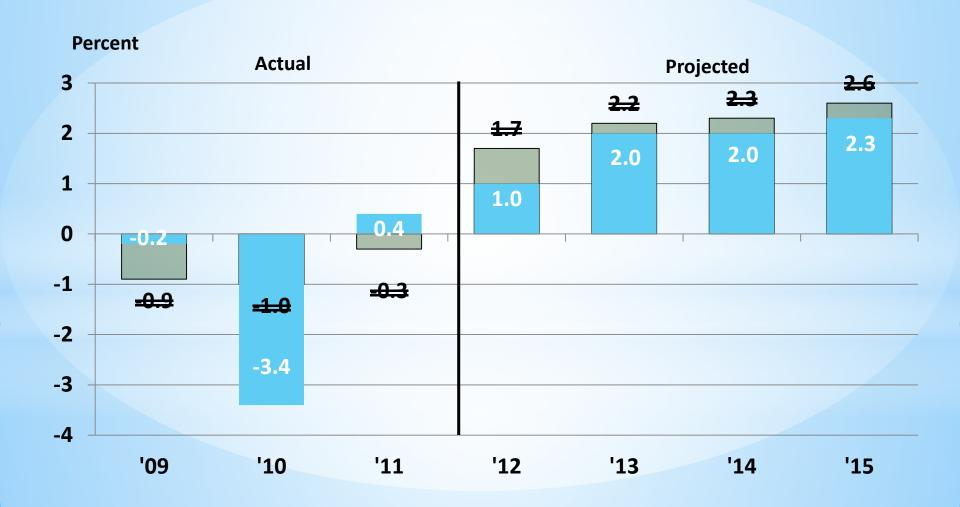








# Actual and Projected Change in Nonfarm Earnings, Missoula County, 2009-2015











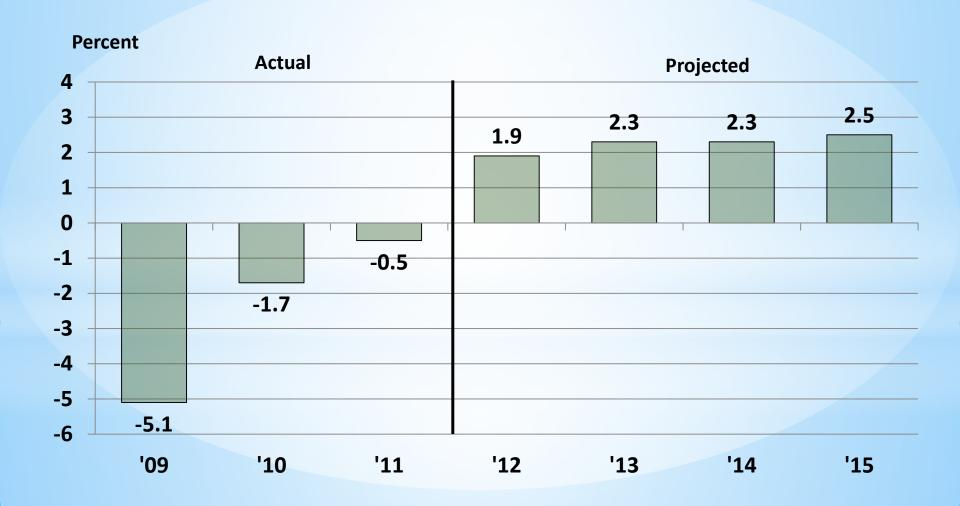








# Actual and Projected Change in Nonfarm Earnings, Ravalli County, 2009-2015











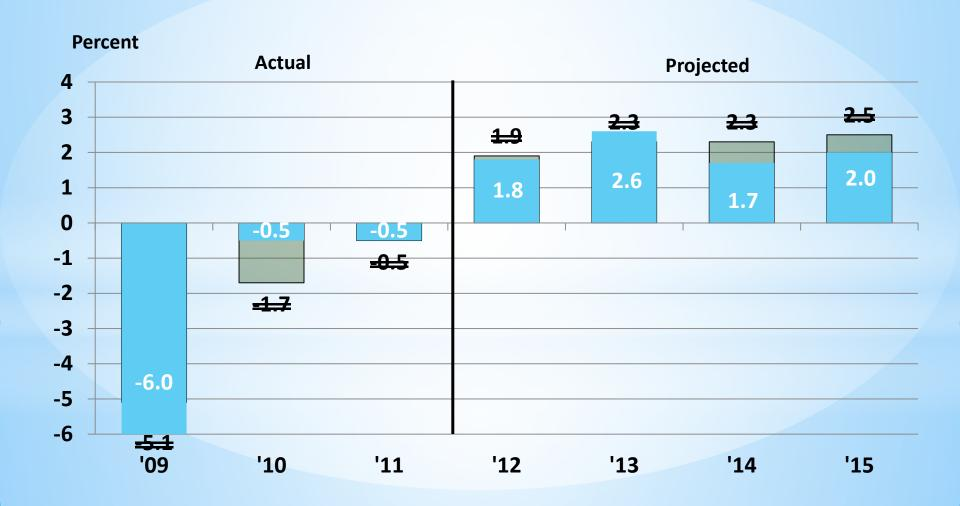








# Actual and Projected Change in Nonfarm Earnings, Ravalli County, 2009-2015











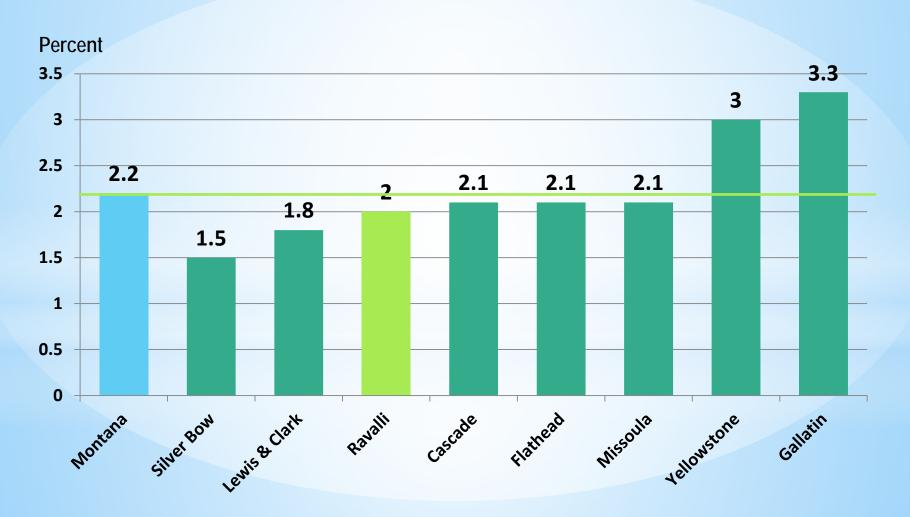








#### Projected Annual Percent Change In Nonfarm Earnings (in Constant Dollars) 2012-2015







# ENERGY QUESTIONS PART II

















#### Energy Volatility; Is Government a Cause or a Remedy?

#### KEYSTONE XL PIPELINE

- Nebraska State Government
- U.S. Government

#### WIND ENERGY

- Expiration of Federal Production Tax Credit (PTC)
- California Energy Market
  - Wind is now 5% of total
  - Goal: Renewables are 33% of total



# Why Should Anyone in Western Montana Care About Energy Development in the Eastern Part of the State?

- Tax and Revenue Impacts
- Montana's Energy Transportation Systems

















#### Estimated Royalties and Taxes, 20 Million Ton per Year Coal Mine

100 \_\_\_\_\_

Total: 91.6 million

80 \_\_\_\_\_

60 \_\_\_\_\_

State, 50.8

40 \_\_\_\_\_

20 \_\_\_\_

Counties, 23.3

Royalties, 17.5

0

















## Montana Board of Investments Loan Programs Funded from the Permanent Coal Tax Trust Fund.

"Montana law states that 'the Board shall endeavor to invest 25 percent of the state's Coal Tax Trust Fund in the Montana economy...'"

- Business Loan Participation Program
- Link Deposit Business Loan Program
- Guaranteed Loan Purchase Program
- Value-Added Business Loan Program
- Infrastructure Loan Program
- Intermediary Relending Loan Program





























#### Petroleum Product Pipeline











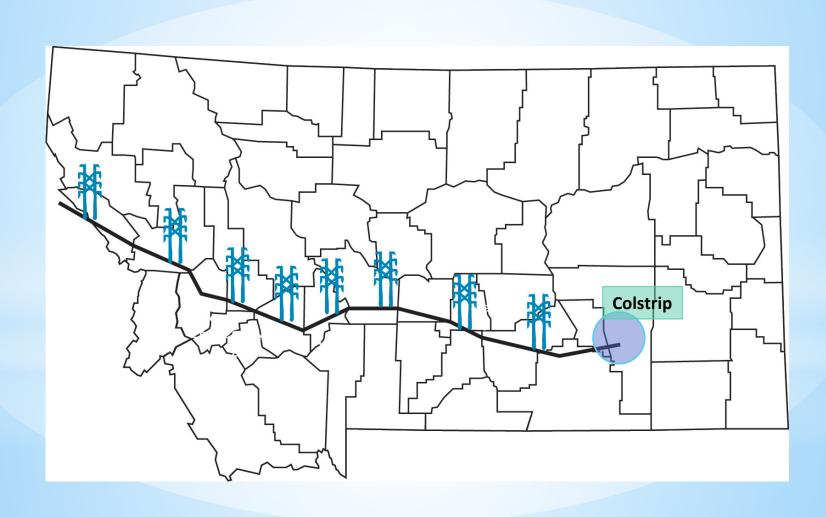








#### Colstrip 500 KV Transmission Line





What Are The Chances of Another (1980's style) Energy Bust Putting an End to Everything?

















#### Price of Oil

February 1984 \$26.00/B July 1986 \$9.25/B

-64%

July 2008 \$128.00/B February 2009 \$35.00/B

-73%



#### **U.S. Oil Prices**











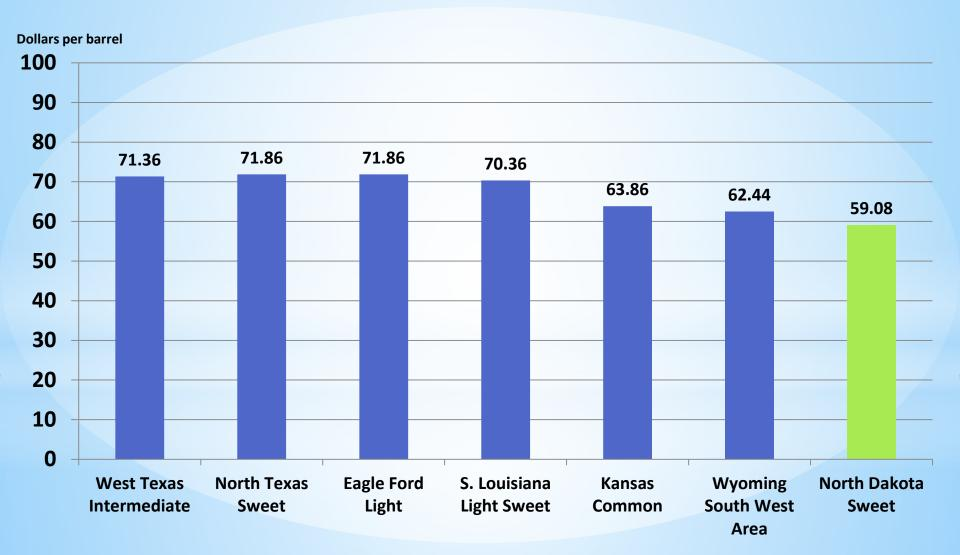








# Crude Oil Prices, by Grade June 2010











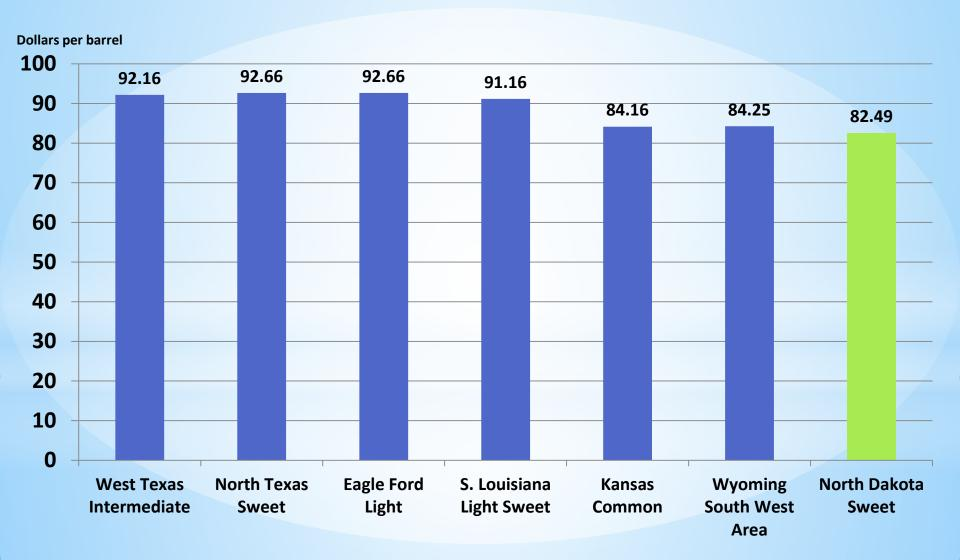








## Crude Oil Prices, by Grade June 2011











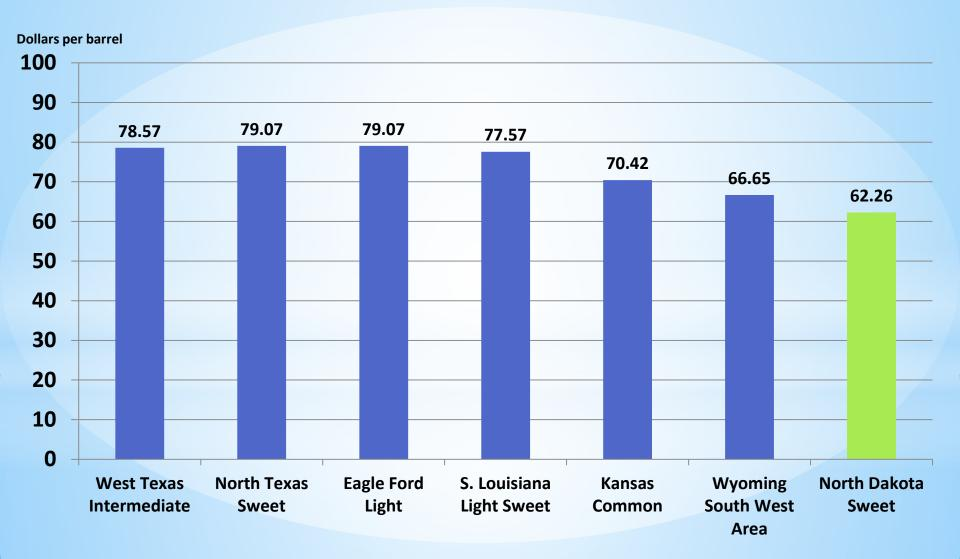






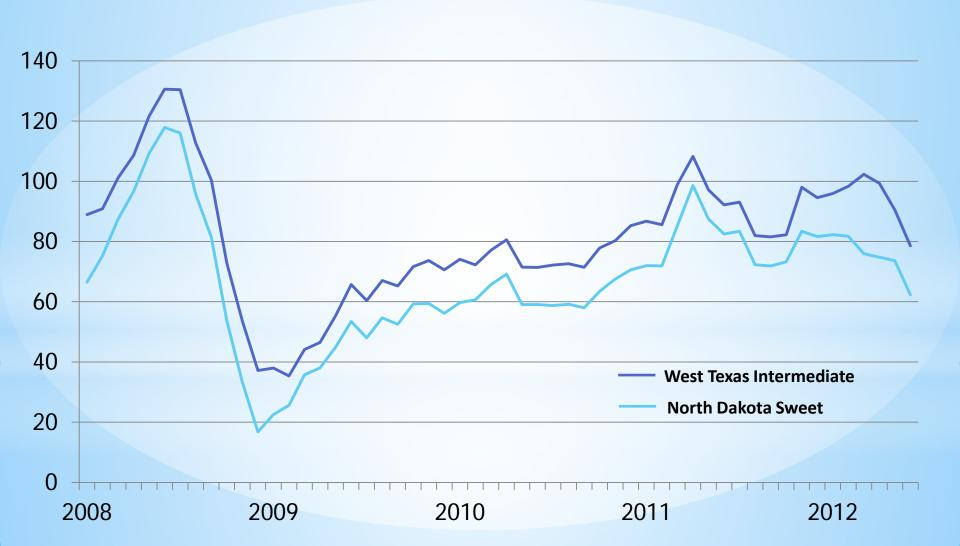


## Crude Oil Prices, by Grade June 2012





#### Crude Oil Prices, by Grade





## Questions?