
ECONOMIC OUTLOOK 2015 SEMINAR BILLINGS







Jeremy Vannatta director of new business recruitment & marketing



Celebrating Years















Building Permits Issued commercial / hotel / motel NEW AND ADDITIONS

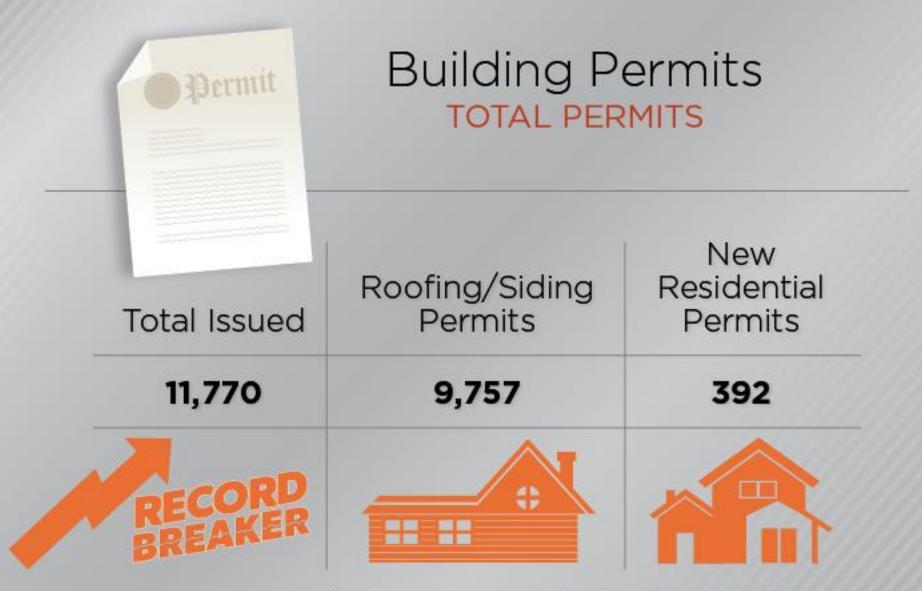




Building Permits TOTAL PERMITS







Source: Planning and Community Services Department





Building Permits Issued COMMERCIAL / HOTEL / MOTEL NEW AND ADDITIONS

Yea	Numb Building ar Issu	Permits
201	2 38	^{\$118,468,372}
201	3 37	² ³ 213,334,427

Source: Planning and Community Services Department

ECONOMIC

OUTLOOK 2015





Building Permits Issued COMMERCIAL / HOTEL / MOTEL NEW AND ADDITIONS

Year	Number of Building Permits Issued	Valuation
2012	382	^{\$} 118,468,372
2013	372	^{\$} 213,334,427
2014	378	\$98,267,033

Source: Planning and Community Services Department

ECONOMIC

OUTLOOK 2015



Single Family Home YEARLY AVERAGE PRICE







Single Family Home YEARLY AVERAGE PRICE

\$2	36,438	^{\$} 234,848	\$
A	2013 verage Price	2014 Average Price	DOWN 1%

Source: Howard Sumner, Billings Area Real Estate



Average Days On Market








Average Days On Market

2013	2014	
52	50	

Source: Howard Sumner, Billings Area Real Estate



Apartments For Rent AVERAGE ASKING PRICE








Apartments For Rent AVERAGE ASKING PRICE

2013 Average Price	2014 Average Price	INCREASE
\$711	\$725	2%

Source: Howard Sumner, Billings Area Real Estate



Labor Force YEARLY GROWTH IN YELLOWSTONE CO.







Labor Force YEARLY GROWTH IN YELLOWSTONE CO.

OUTLOOK 2015

Year	Labor Force	
2011	82,101	
2012	83,824	
2013	83,704	

Source: Billings Job Service, measured December each year





Labor Force YEARLY GROWTH IN YELLOWSTONE CO.

OUTLOOK 2015

Year	Labor Force	
2011	82,101	
2012	83,824	
2013	83,704	
2014	85,775	

Source: Billings Job Service, measured December each year



Job Orders REQUESTS TO FILL





<complex-block><section-header></section-header></complex-block>				
January 2013	January 2014	January 2015	*Job Service generally	
641	997	944	represents 25% of total	
			positions available in market	

Source: Billings Job Service



Unemployment Rate DECEMBER 2014







Unemployment Rate DECEMBER 2014



Source: Montana Department of Labor











....

RESOLUTION #1

» Foundational: Education & Public Safety



» Trails & Connections to our Landscapes



nilo

» State-of-the-Art Convention Center



wil

» Billings Logan International Airport





....



PUNITION #1

» Rocky Mountain College and MSUB



» Downtown



Build









Create planned, ready-to-go industrial space

- Industrial Park Feasibility Analysis— Oct. 2014
- Lockwood Targeted Economic
 Development District (TEDD)—
 proposal work began Dec. 2014







Create planned, ready-to-go industrial space

What is a TEDD and what opportunities does it create?

IC DEVELOPMENT

- TIF tool to fund infrastructure investment that supports "valueadded industry"
- Partnership with private investment
- Remain regionally competitive for existing and new industry

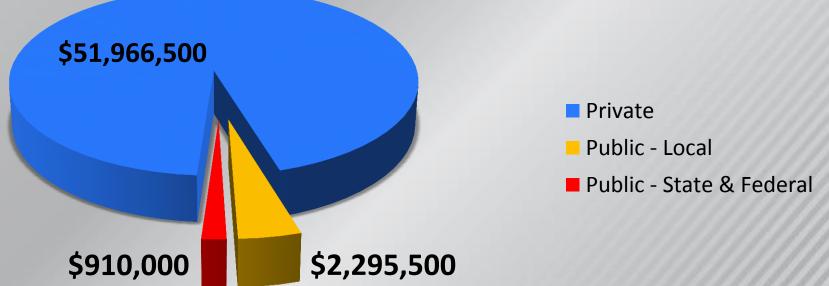
OOK 2015

Addresses growth and compatibility issues



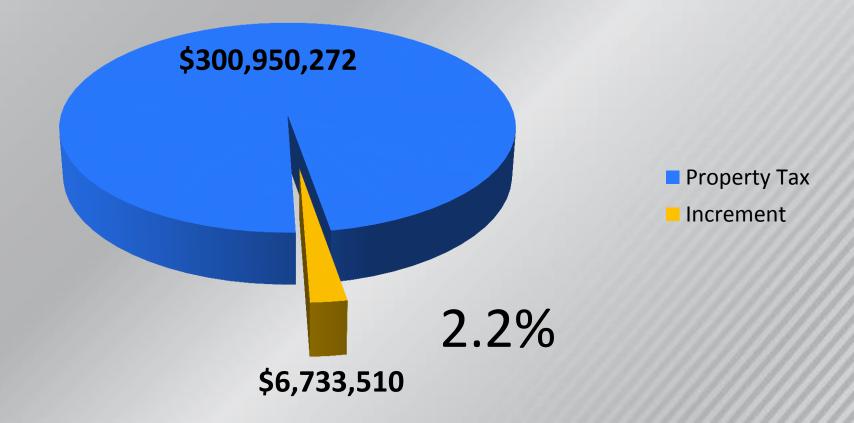
East Billings Urban Renewal District Investment

\$55,172,000



Building SPORTUNITY RESOLUTION #2

2014 Yellowstone County Taxable Valuation





Public Meeting: Proposed Boundary for a Targeted Economic Development District in Lockwood

- Lockwood School's Sturdevant Gym
- Thursday, February 12
- 6:30 p.m.







Develop and implement a comprehensive strategic plan for workforce development.

- Continue to build BillingsWorks with our partners
- Begin working toward a talent attraction program
- Assist area businesses with employee retention efforts



MARK YOUR CHIENDAR!



BillingsWorkforce Council

State of the Workforce Report and Action Plan March 19, 2015 Crowne Plaza 9 a.m. to 1:30 p.m.



