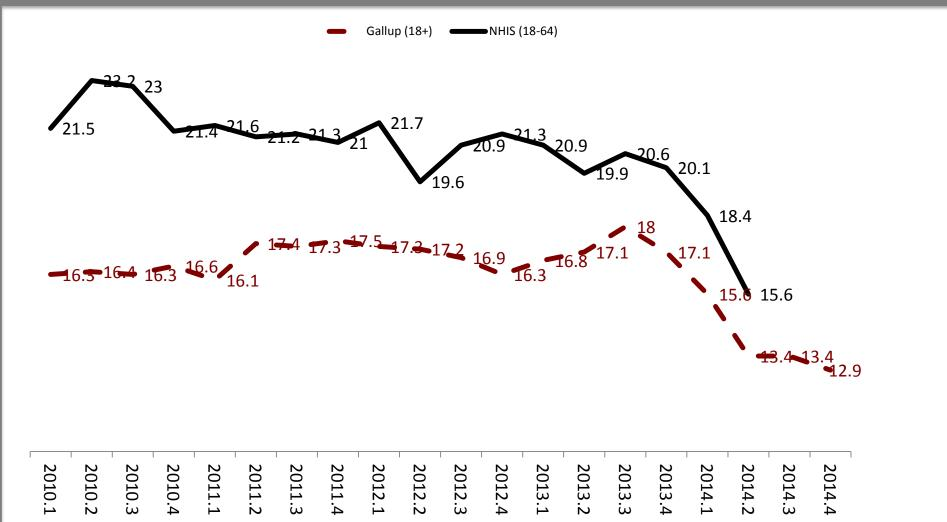


Health Care Headlines: Changing Access, Managing Costs, Improving Quality

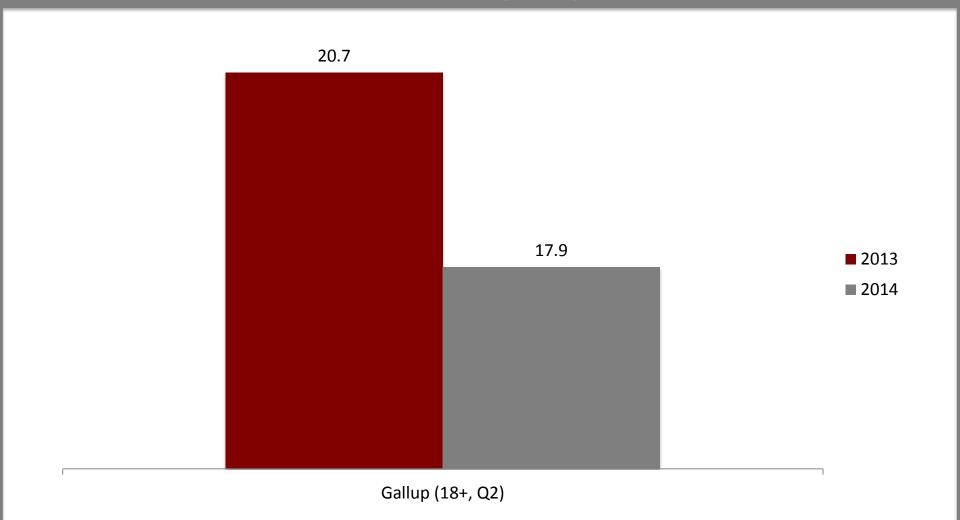
Bryce Ward, BBER

Percent Without Health Insurance, 2010-2014 (Q2 or Q3)



Notes: Health Insurance Coverage: Early Release of Quarterly Estimates from the National Health Interview Survey, January 2010-June 2014 (12/16/14); Gallup Healthways Well-Being Index; Long et al (2104) Taking Stock: Health Insurance Coverage under the ACA as of September 2014.

Percent Without Health Insurance in Montana 2013-2014 (Q2)



Notes: Gallup-Healthways Well-Being Index, includes all adults 18+, covers first two quarters of 2014, and has a margin of error for MT of +/- 5%.

Since 1990, health care spending in the U.S. has, on average, grown by **6.2 percent** each year.

That's **2.5** times as fast as inflation.

In 1990, health care employed

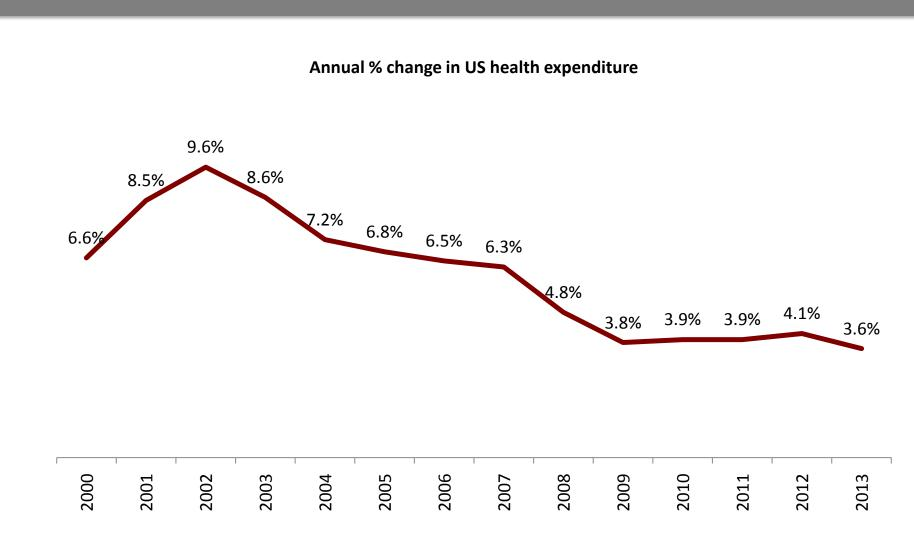
1 out of every 10 Montana
workers.

In 2014, health care employed

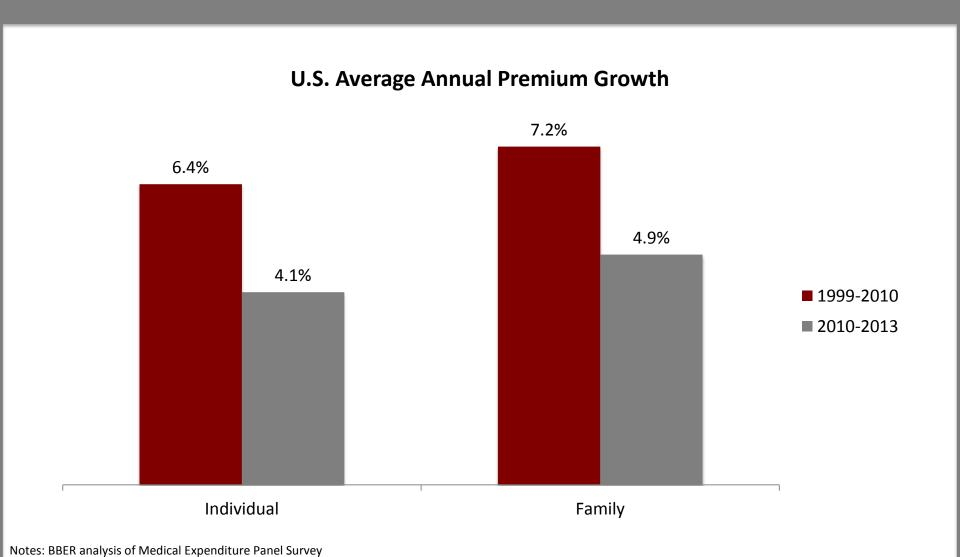
1 out of every 7 Montana
workers.

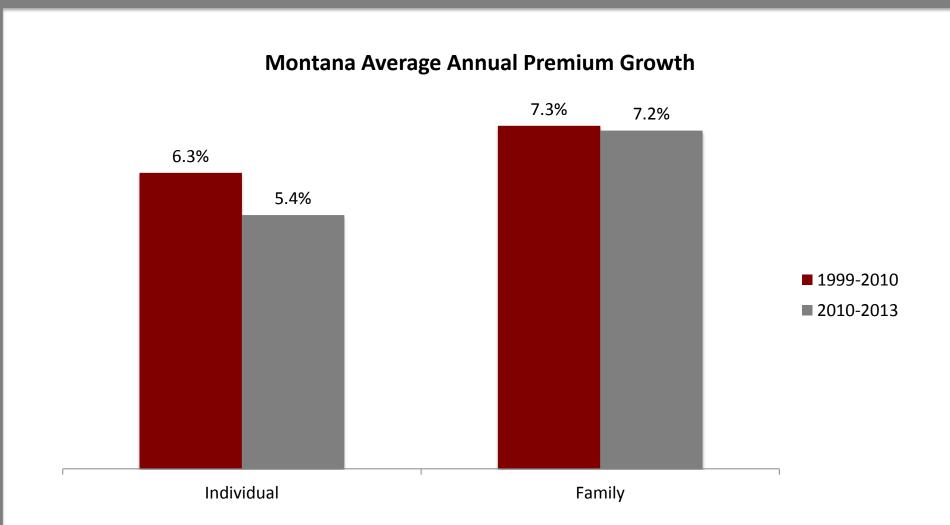
In 1999, the average premium for a family plan for a private sector worker in Montana was \$7,923 (\$2013).

In 2013, the average premium was **\$15,152**.



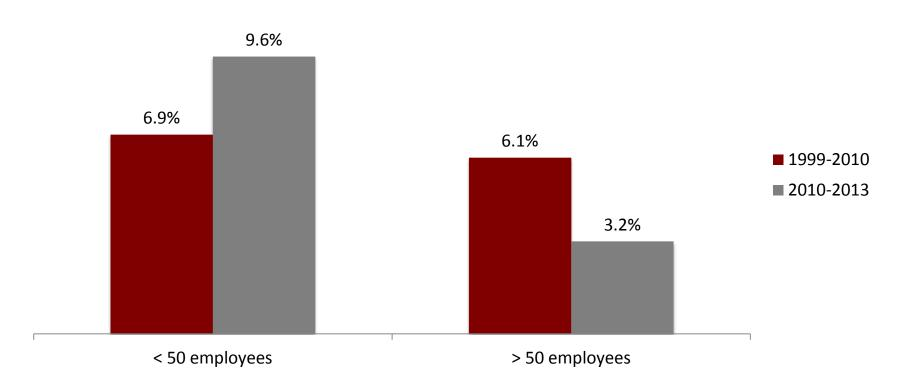
Notes: http://www.cms.gov/Research-Statistics-Data-and-Systems/Statistics-Trends-and-Reports/NationalHealthExpendData/NationalHealthAccountsHistorical.html





Notes: BBER analysis of Medical Expenditure Panel Survey





Notes: BBER analysis of Medical Expenditure Panel Survey

Experiments to Improve Efficiency

Spending = Price x Quantity

(1) Pay less for care (e.g., lower prices by reducing the cost of proving care and increasing competition)

(2) Obtain better care (e.g., eliminate unnecessary or low value care, manage high cost patients more efficiently, eliminate medical injuries).

Notes: http://www.nytimes.com/2014/08/28/upshot/medicare-not-such-a-budget-buster-anymore.html?abt=0002&abg=1

What Happens When Patients Know Prices?



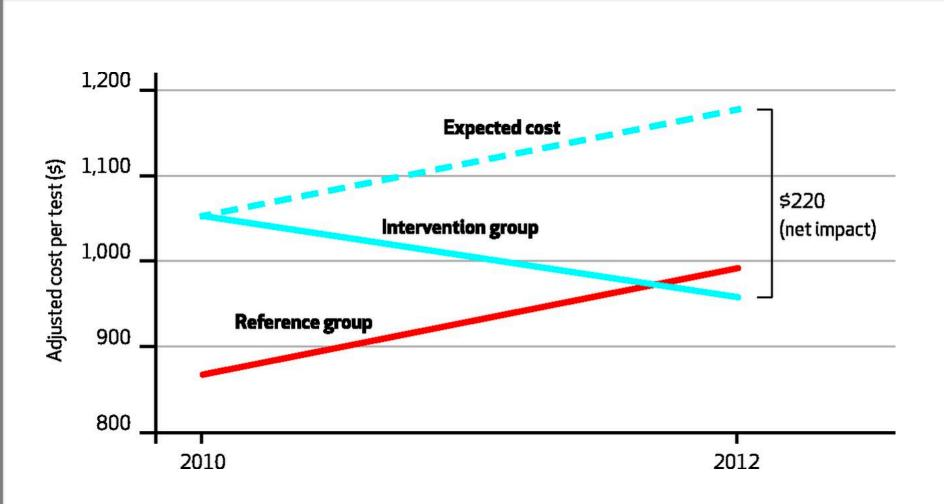
\$945

Within the same market, prices for an identical MRI procedure may vary by over 300%.

\$2,723

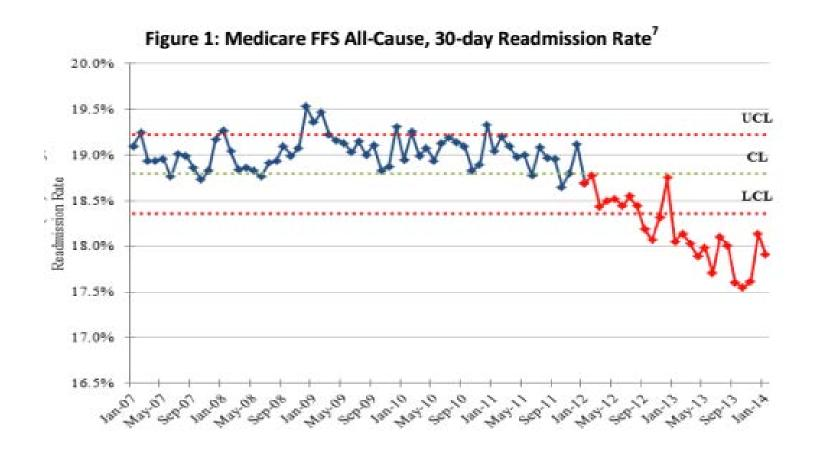


Effects of MRI Price Transparency



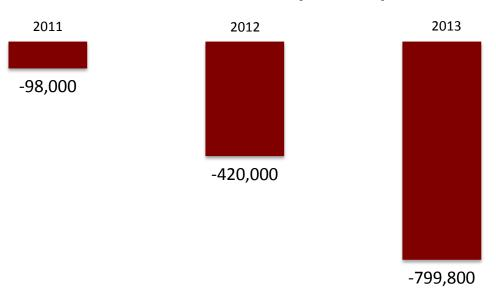
Notes: Wu, S. J., Sylwestrzak, G., Shah, C., & DeVries, A. (2014). Price transparency for MRIs increased use of less costly providers and triggered provider competition. *Health Affairs*, *33*(8), 1391-1398

Effects of Tying Payment to Quality



Effects of Tying Payment to Quality

Reduction in Hospital Acquired Conditions



50,000 fewer deaths from hospital

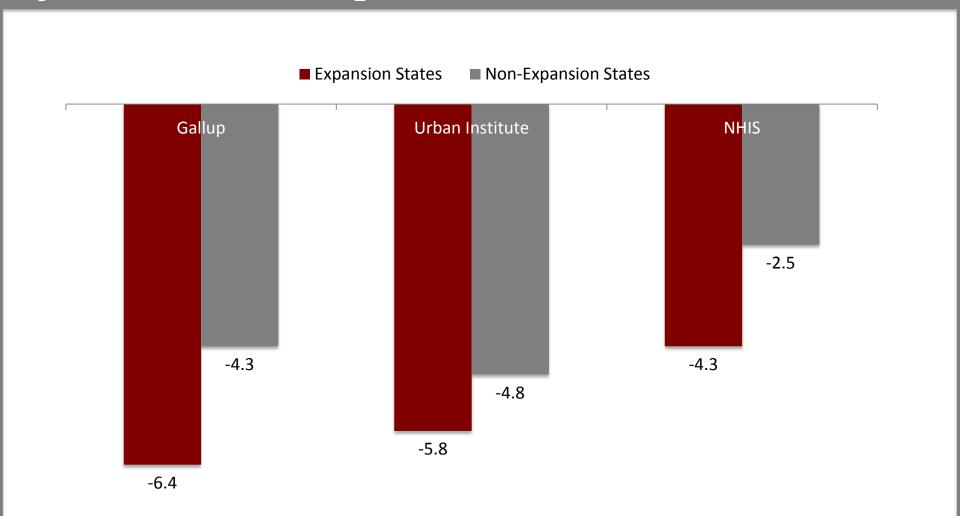


-1,317,800

ACA Coverage Expansions in MT

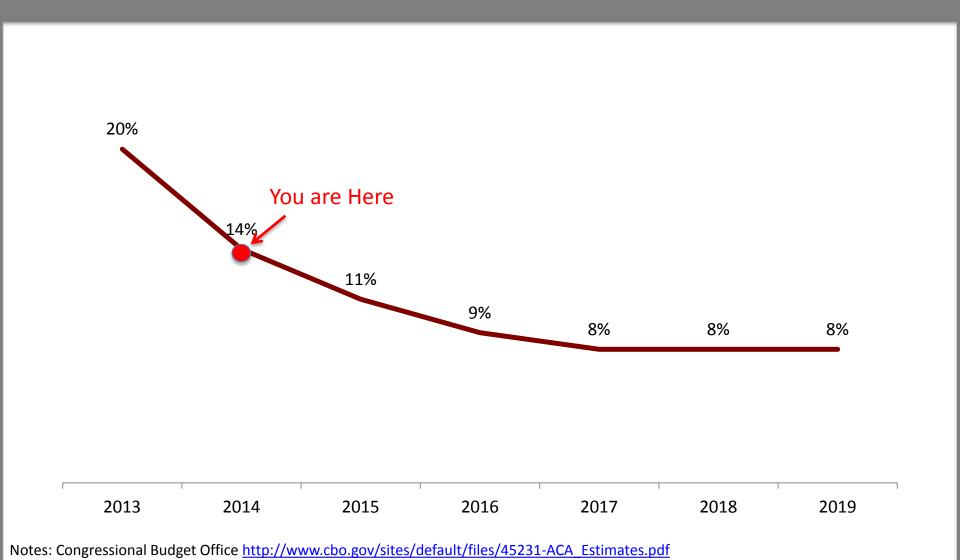
	Potential change in number of insured Montanans, 2016	Potential loss of Federal \$ in Montana
Medicaid	>36,000	>\$200 million
Expansion		
King v. Burwell	60,000	\$265 million

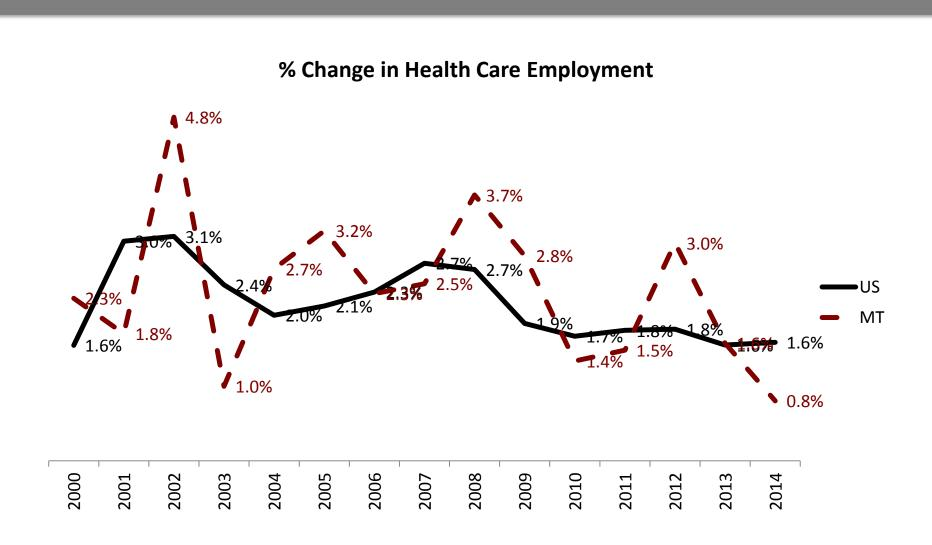
Decline in Uninsured Rate 2013 to 2014 by Medicaid Expansion Status



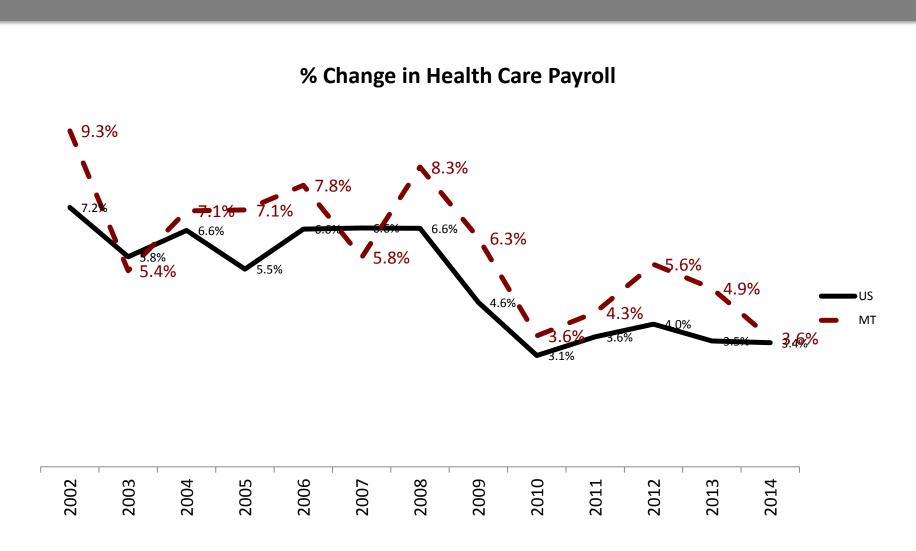
Notes: Martinez and Cohen (2014) Health Insurance Coverage: Early Release of Estimates from the National Health Interview Survey, January-June 2014; Long et al (2104) Taking Stock: Health Insurance Coverage under the ACA as of September 2014. All estimates are for 18-64 year olds, Gallup and Urban Institute compare results from Q3 2014 to 2013, results from the NHIS compare January-June 2014 to 2013

Projected Decline in Uninsured Rate



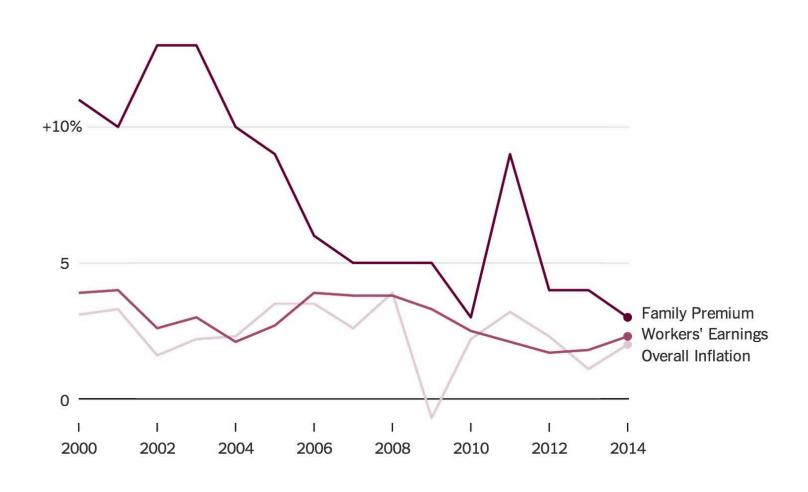


Notes: Bureau of Labor Statistics, Current Employment Statistics for NAICS code 62 – Health Care and Social Assistance. 2014 percent is computed by averaging the annual change for each month through the November preliminary estimate for MT and the US is based on the preliminary annual estimate.

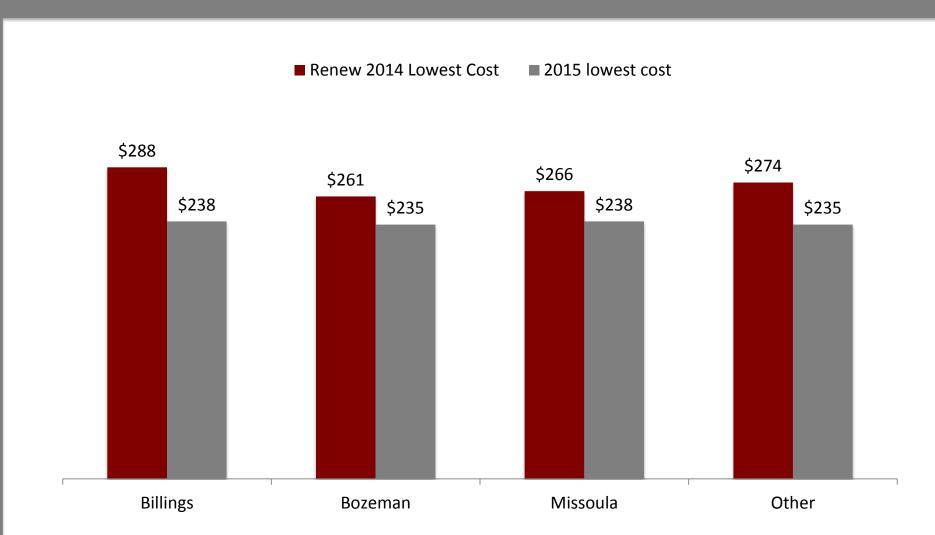


Notes: Bureau of Labor Statistics, Quarterly Census of Employment and Wages for NAICS code 62 – Health Care and Social Assistance. 2014 percent is computed by averaging the annual change for the first 2 quarters of 2014.

Slowdown in Employer Premium

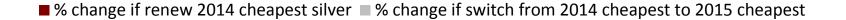


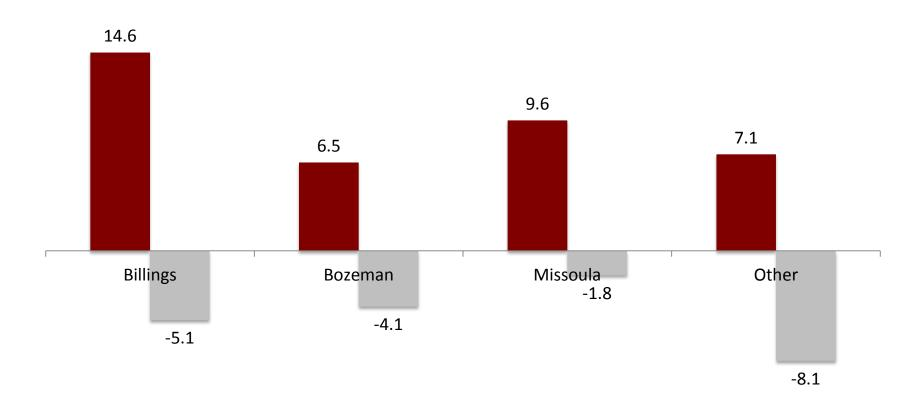
Monthly Premium Lowest Cost Silver Plan Before Subsidies



Notes: http://www.nytimes.com/2014/11/15/upshot/why-shopping-is-so-important-in-health-enrollment.html?rref=upshot

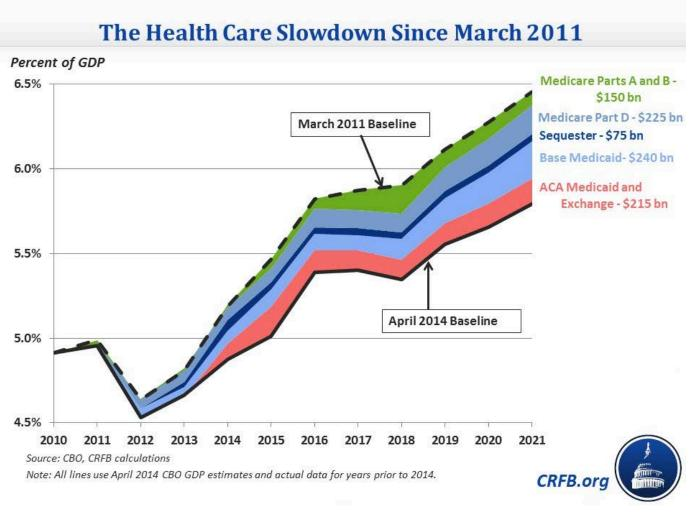
Shopping is Important





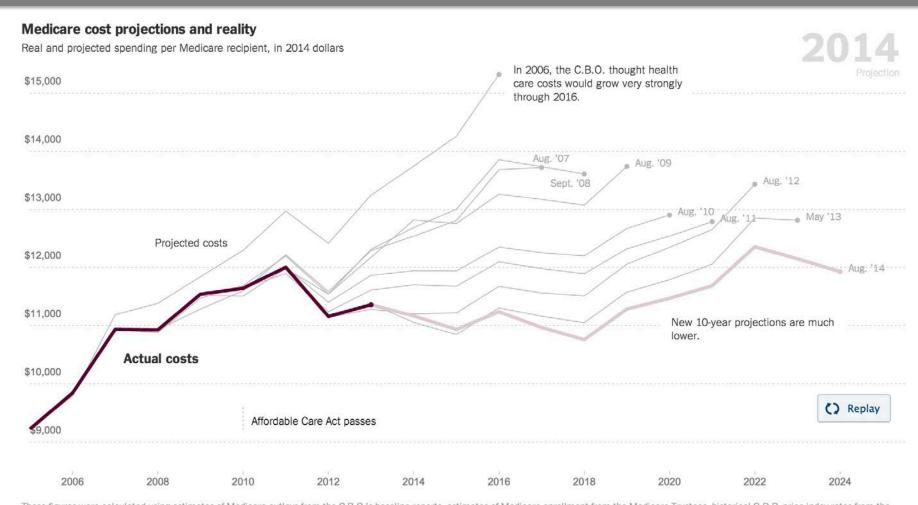
 $Notes: \underline{http://www.nytimes.com/2014/11/15/upshot/why-shopping-is-so-important-in-health-enrollment.html?rref=upshot/why-shopping-is-so-important-in-health-enrollment.html?rref=upshot/why-shopping-is-so-important-in-health-enrollment.html?rref=upshot/why-shopping-is-so-important-in-health-enrollment.html?rref=upshot/why-shopping-is-so-important-in-health-enrollment.html?rref=upshot/why-shopping-is-so-important-in-health-enrollment.html?rref=upshot/why-shopping-is-so-important-in-health-enrollment.html?rref=upshot/why-shopping-is-so-important-in-health-enrollment.html?rref=upshot/why-shopping-is-so-important-in-health-enrollment.html?rref=upshot/why-shopping-is-so-important-in-health-enrollment.html?rref=upshot/why-shopping-is-so-important-in-health-enrollment.html?rref=upshot/why-shopping-is-so-important-in-health-enrollment.html?rref=upshot/why-shopping-is-so-important-in-health-enrollment.html?rref=upshot/why-shopping-is-so-important-in-health-enrollment.html?rref=upshot/why-shopping-is-so-important-in-health-enrollment.html?rref=upshot/why-shopping-is-so-important-in-health-enrollment.html?rref=upshot/why-shopping-is-so-important-in-health-enrollment.html?rref=upshot/why-shopping-is-so-important-in-health-enrollment.html?rref=upshot/why-shopping-is-so-important-in-health-enrollment.html?rref=upshot/why-shopping-is-so-important-in-health-enrollment.html?rref=upshot/why-shopping-is-so-important-in-health-enrollment.html?rref=upshot/why-shopping-is-so-important-in-health-enrollment.html?rref=upshot/why-shopping-is-so-important-in-health-enrollment.html?rref=upshot/why-shopping-is-so-important-in-health-enrollment.html?rref=upshot/why-shopping-is-so-important-in-health-enrollment.html?rref=upshot/why-shopping-is-so-important-in-health-enrollment.html?rref=upshot/why-shopping-is-so-important-in-health-enrollment.html?rtef=upshot/why-shopping-is-so-important-in-health-enrollment.html?rtef=upshot/why-shopping-is-so-important-in-health-enrollment.html?rtef=upshot/why-shopping-is-so-important-in-health-enrollment.h$

\$900 Billion Slowdown



Notes: http://crfb.org/blogs/900-billion-slowdown-federal-health-care-spending

Medicare Much Cheaper than Expected



These figures were calculated using estimates of Medicare outlays from the C.B.O.'s baseline reports, estimates of Medicare enrollment from the Medicare Trustees, historical G.D.P. price index rates from the Office of Management and Budget and G.D.P. price index projections from the C.B.O. The C.B.O. publishes more than one baseline report per year; this analysis uses the last report of each year, which is typically published in August.

Notes: http://www.nytimes.com/2014/08/28/upshot/medicare-not-such-a-budget-buster-anymore.html?abt=0002&abg=1