Montana Ag Situation and Outlook

George Haynes, Ph.D Joel Schumacher, M.S.

Department of Agricultural Economics & Economics MSU Extension

Bureau of Business and Economic Research Workshops January – March, 2024



Today's Presentation

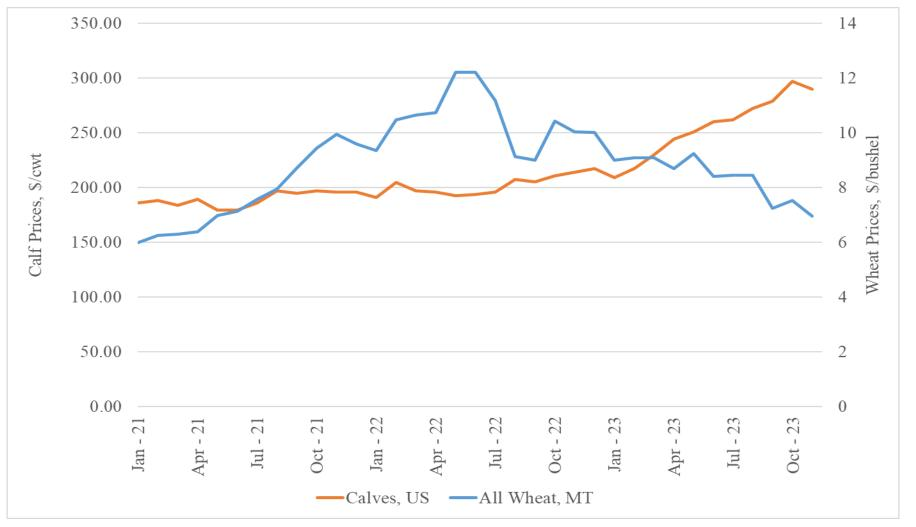
• Commodity Prices and Production

• Financial Health and Trends

• Agricultural Policy (Farm Bill)



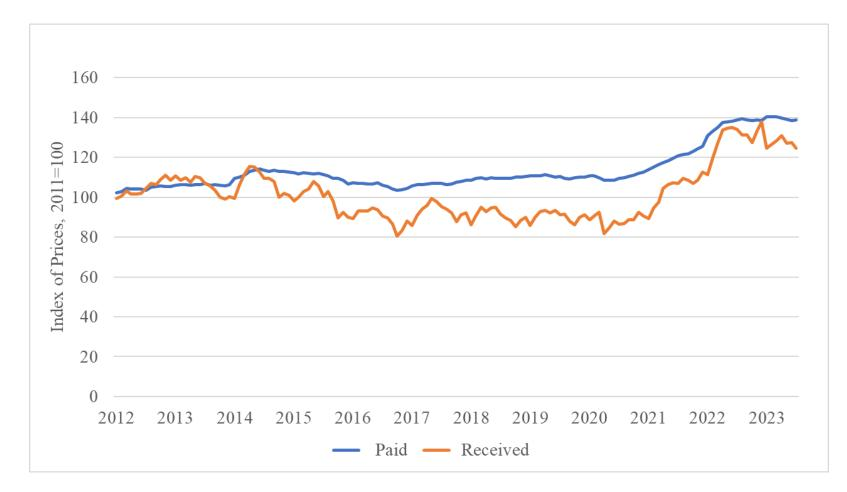
Strong and Moderating Commodity Prices



Source: USDA QuickStats (inflation adjusted)



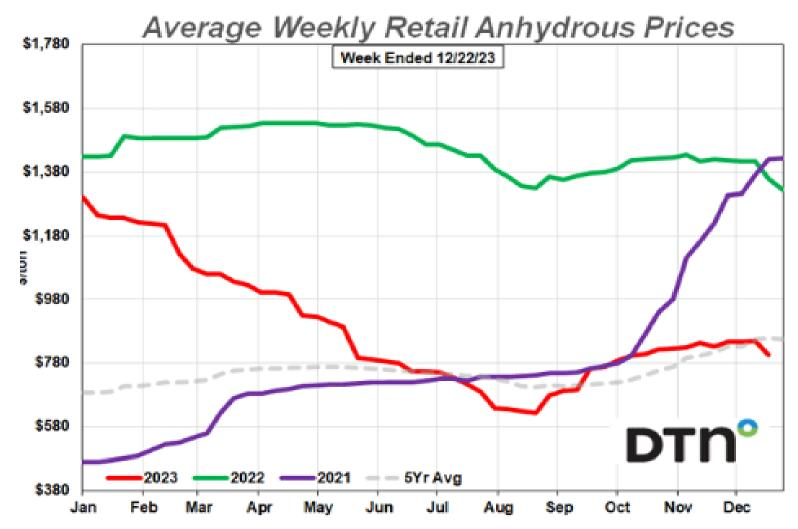
Higher Prices Received and Paid



Source: USDA NASS – 09/20/23



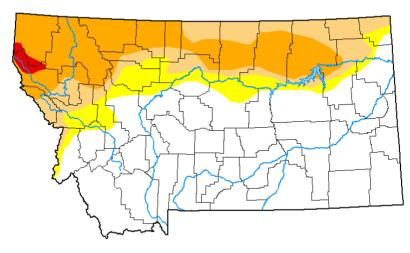
Example: Input Prices (Fertilizer)

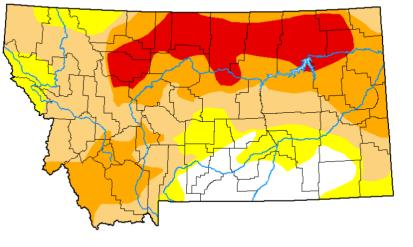


Source: https://www.dtnpf.com/agriculture/web/ag/crops/article/2023/12/27/urea-moves-6-lower-prices-mixed



Drought Conditions Improve





October 2023

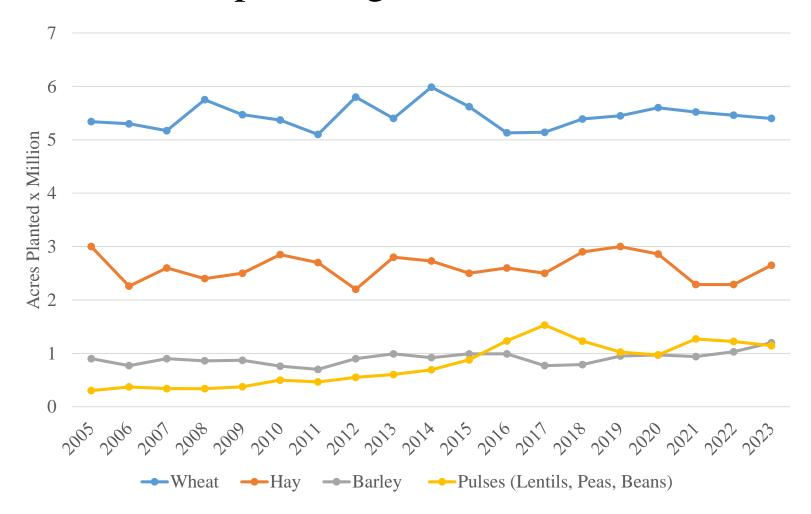
October 2022



CROPS



Crop Acreage 2005 - 2023

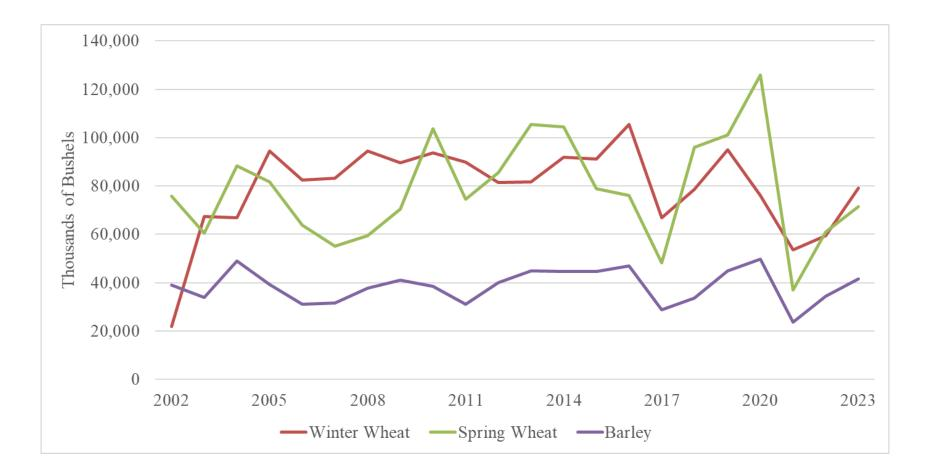


Source: USDA Quick Stats

Sugarbeet, hemp, and canola acreage decline



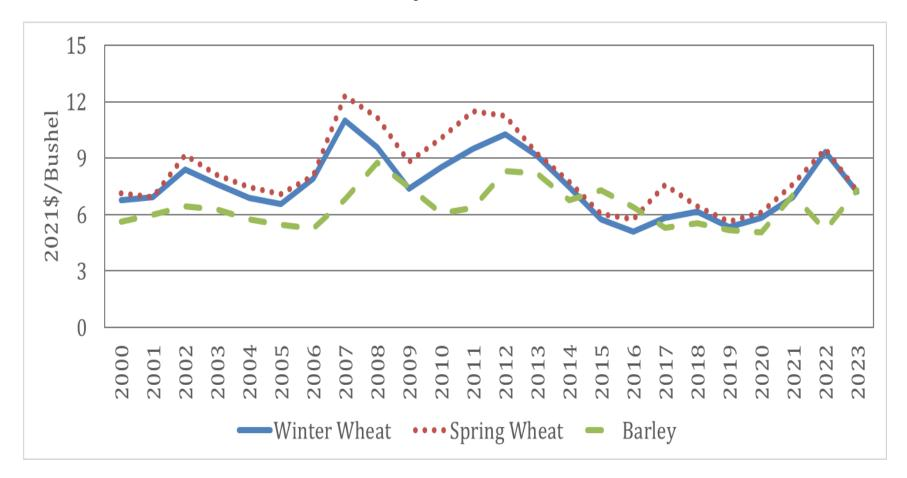
Better Production Year in 2023, than 2022



Source: USDA QuickStats



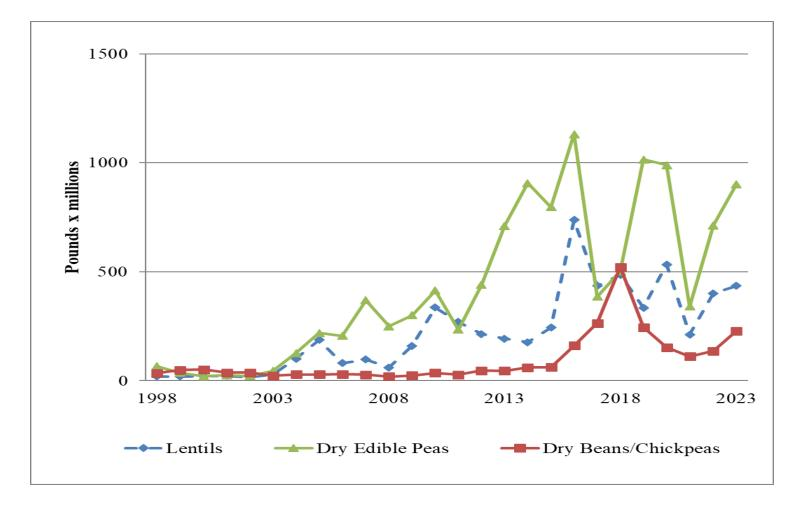
Wheat and Barley Prices, 2000 – 2023



Source: USDA Quickstats and AMS, 11/2023



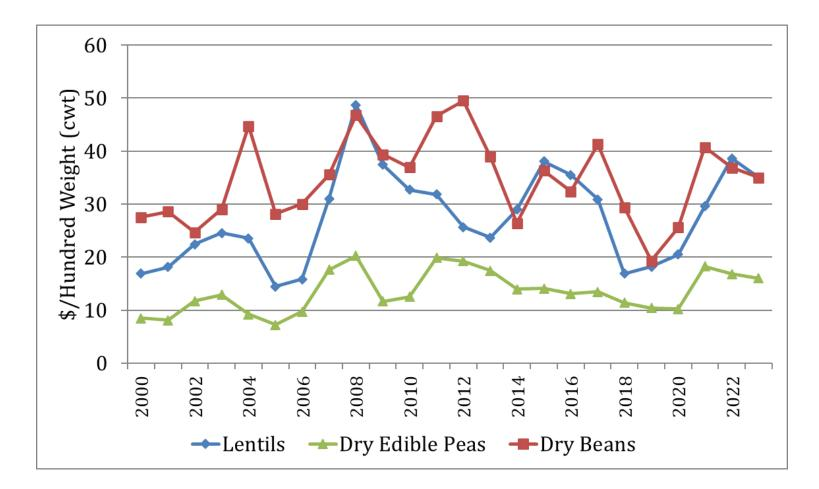
Pulse production, 1998-2023



Lentils +9%; dry peas +27%; chickpeas +68%



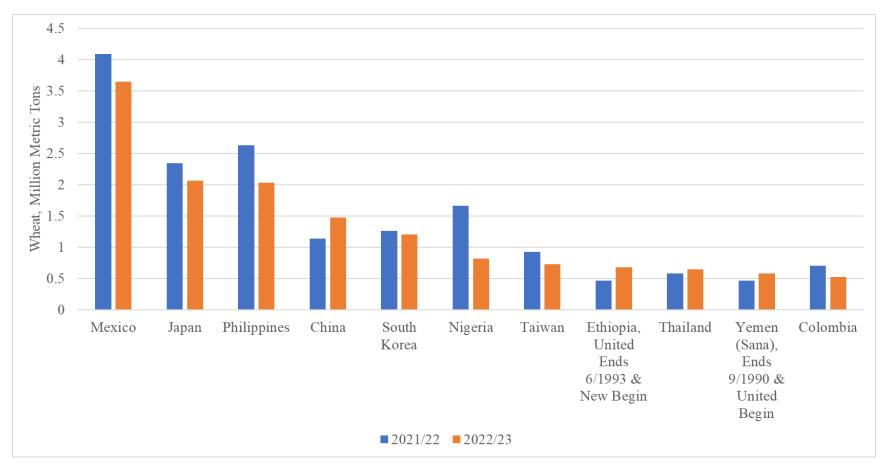
Pulse (Lentils, Peas, Beans) Prices



Source: USDA Quickstats and AMS, 11/2023



US Wheat Exports (2022/2023) Millions of Bushels



Source: https://www.ers.usda.gov/data-products/wheat-data/



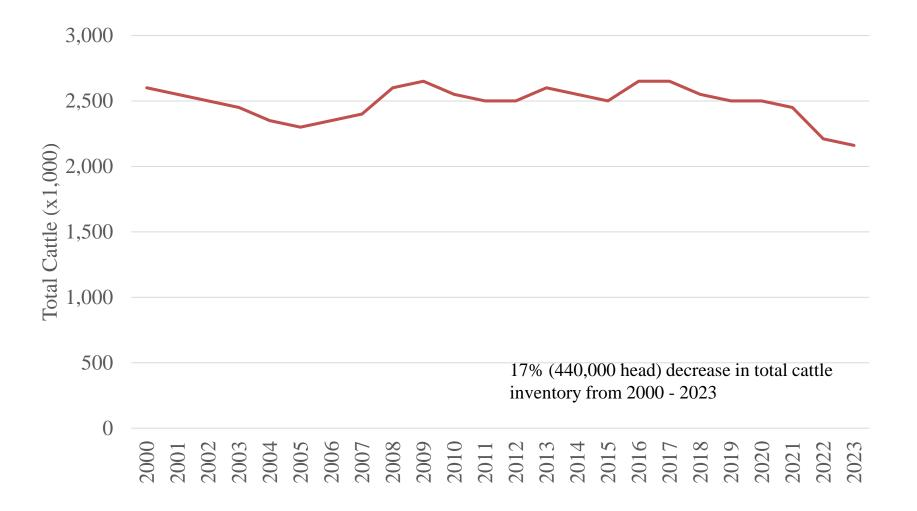
2024 Futures Prices (\$/bu, no basis adjustment – 12/30/23)

Location	Mar	July	Sept	Dec
Minneapolis Grain Exchange				
Hard Red Spring Wheat	6.29	6.46	6.46	6.68
Kansas City Board of Trade				
Hard Red Winter Wheat	6.44	6.47	6.57	6.71
Chicago Board of Trade				
Corn	4.71	4.94	4.97	5.03

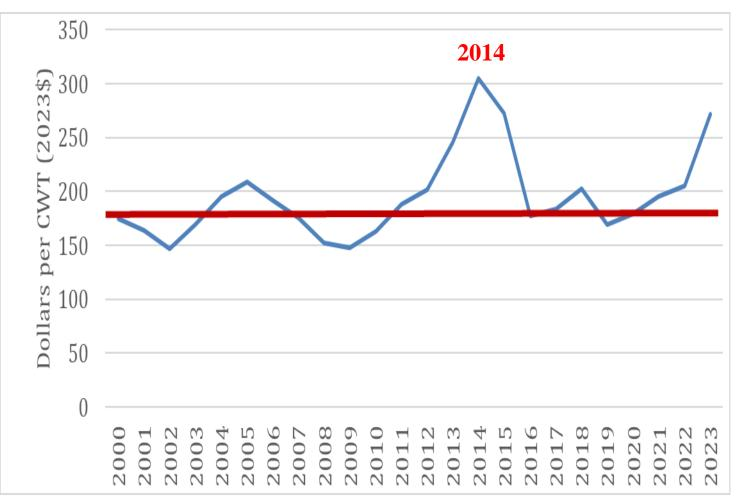




Total Cattle Inventory, Montana 2000 - 2023

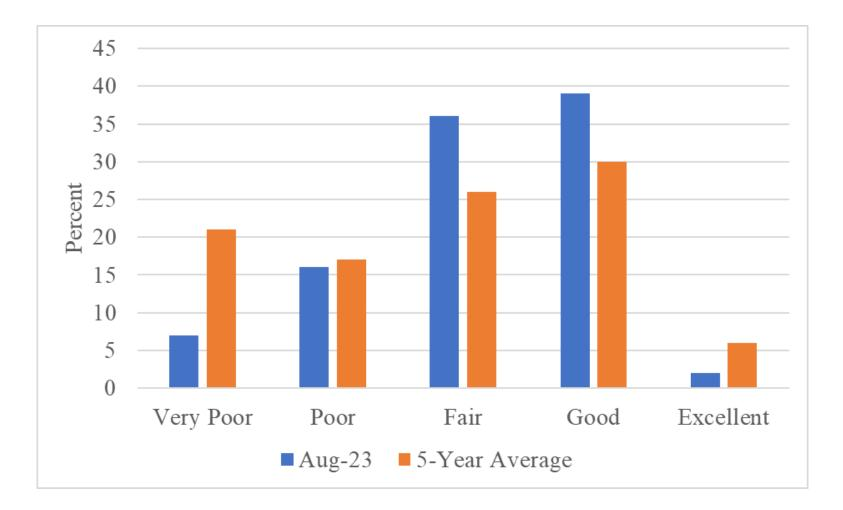


Calf Prices, 2000 - 2023

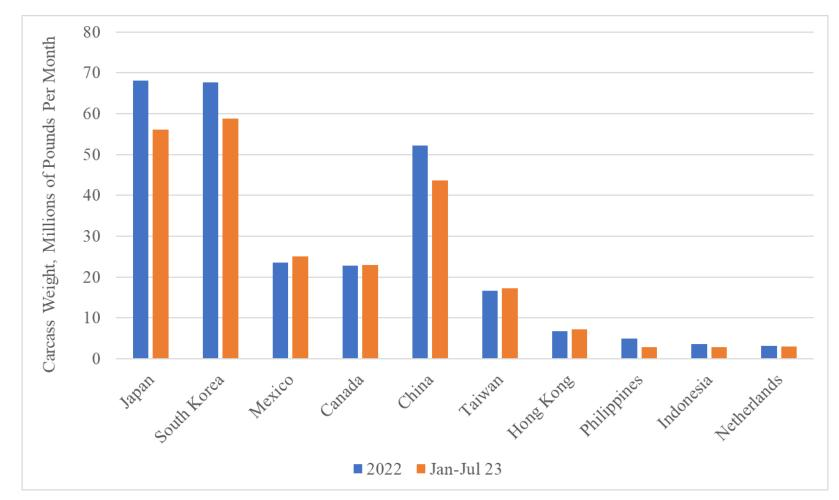


30% increase 1/2023 to 9/2023

Above Average Pasture Conditions



Beef Exports (2022/2023) Carcass Weight, Millions of Pounds/Month



Source: https://www.ers.usda.gov/data-products/livestock-and-meat-international-trade-data



2024 Futures Prices (\$/lb., no basis adjustment – 12/30/23)

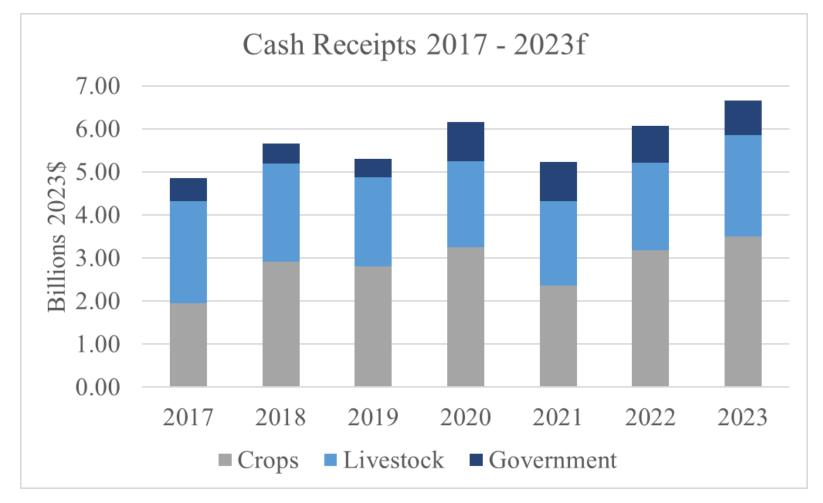
		2024					
Location	March	May	August	October			
Chicago Mercantile Exchange							
Feeder Cattle	2.25	2.36	2.50	2.54			
Live Cattle	1.68	1.72	1.71	1.76			



FINANCIAL HEALTH AND TRENDS



Cash Receipts (Adjusted for Inflation)



Source: 2017 Agricultural Census and USDA Quick Stats (2023)



AGRICULTURAL POLICY (FARM BILL)

Farm Bill: What do the farm groups want?

- Higher "references prices" and thus increased subsidies from the ARC/PLC program
- Expanded crop insurance products and subsidies, including policies that explicit protect farmers against higher input prices
- Highly supportive of the IRA increased spending on conservation (EQIP and CSP) programs
- Increased use of ad hoc (disaster) aid programs
- Some mention of increased funding for public research and development programs



Farm Bill Challenges

\$50 Billion Question

□ Trade-offs (*source of funds*)

□ Conservation

□ Supplemental Nutrition Program

Rural Development

□ Trade-offs (*use of funds*)

□ Statutory/Effective *Reference Price*

□ for Price Loss Coverage (PLC) Trigger



Farm Bill Challenges

- -Other Impacts (trade-offs)
 - Farmer against farmer conservation for disaster programs
 - Farmers against rural communities and low-income households

-*Timing*

• "strong financial years (2020 – 2023) for US agriculture"



Summary

• Commodity Prices and Production

• Financial Health

• Agricultural Policy (Farm Bill)



