# The Economic Outlook for Fergus County

Patrick M. Barkey, Director Bureau of Business and Economic Research University of Montana



# **Fergus County Profile**

Indicator	Value	State Rank
Total Population, 2020	11,050	19
Percent change since 2010	-1.2%	43
Median age	45.3	31
Percent Aged 65 or Older	23.2%	
Percent with Bachelors Degree or Higher (Age 25+)	29.1%	14
Percent without Health Insurance Coverage, 2018	12.7%	20

Source: U.S. Census Bureau

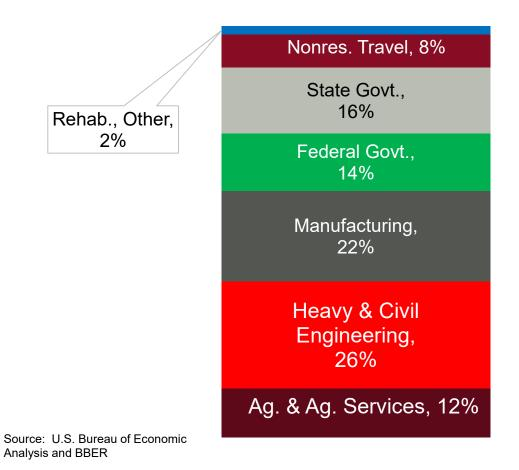
## **Fergus County Profile**

lr	ndicator	Value	State Rank
Earnings per Job, 2020		\$43,396	38
	Construction	\$76,919	6
	Manufacturing	\$55,667	10
	Retail Trade	\$30,502	28
	Proprietors Income	\$24,416	44
	Information	\$32,500	29

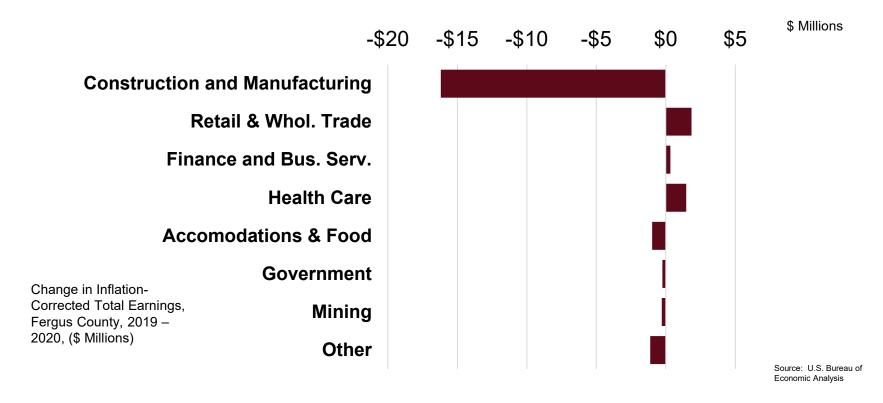
Source: U.S. Bureau of Economic Analysis

#### **Drivers of Economic Activity**

**Percent Share of Income in Basic Industries, Fergus County** 

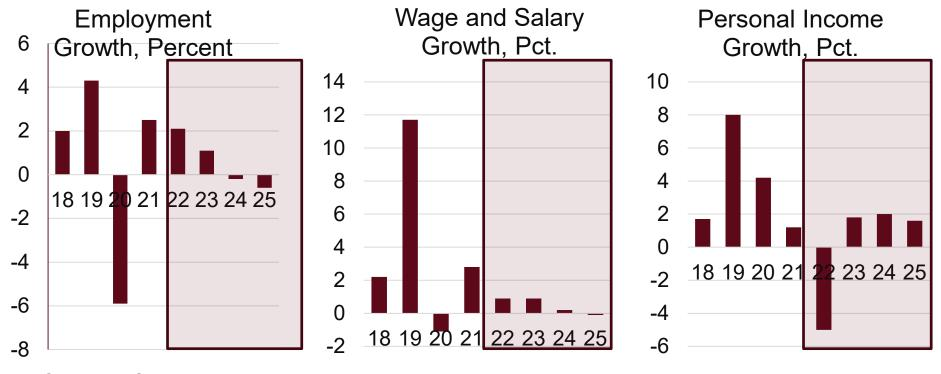


#### **Construction Declines Masked Mixed Growth**



### Fergus County's Recession Experience

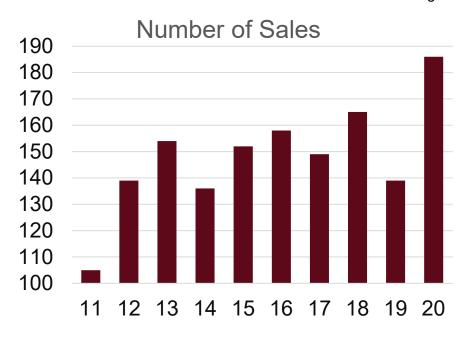
Employment, Wages and Salary and Income Growth, Actual and Forecast, Percent

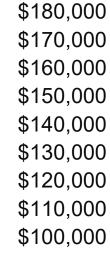


Source: IHS Markit

# **Markets Looking Healthier**

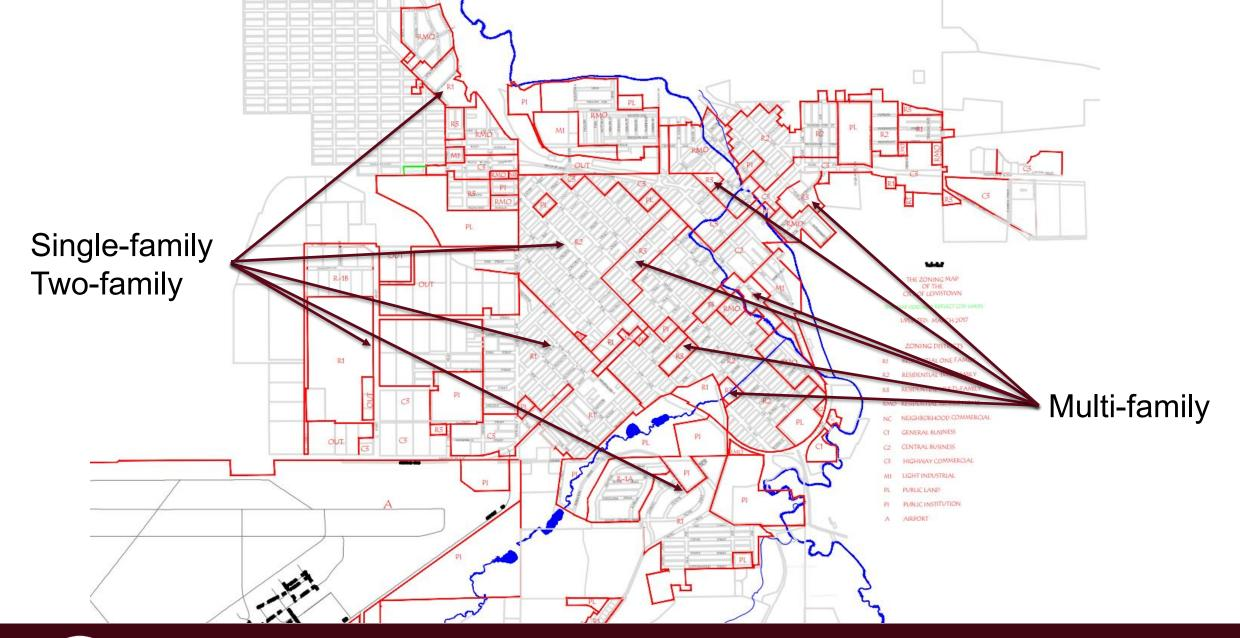
Fergus County Market Statistics



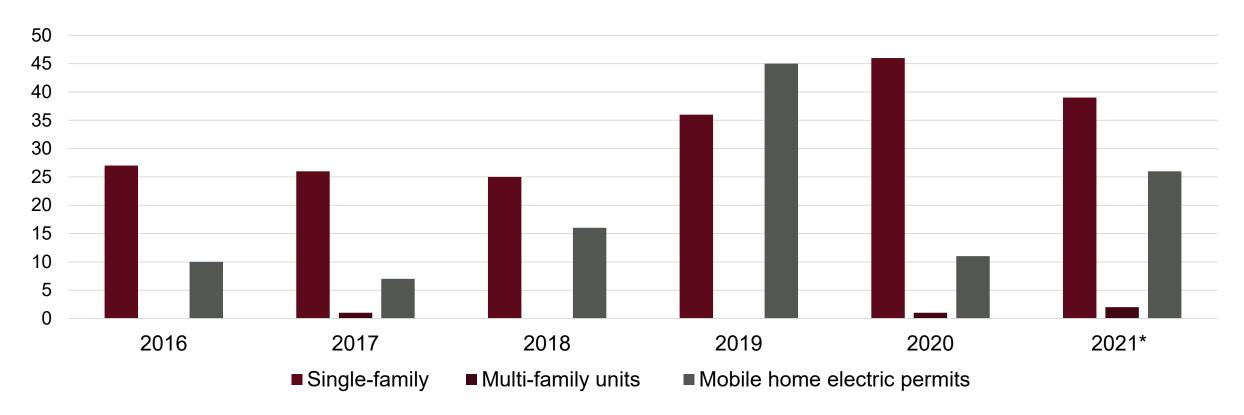




Source: Montana Department of Revenue.



# **Building Was Strong in 2021 Housing Starts, Fergus County**

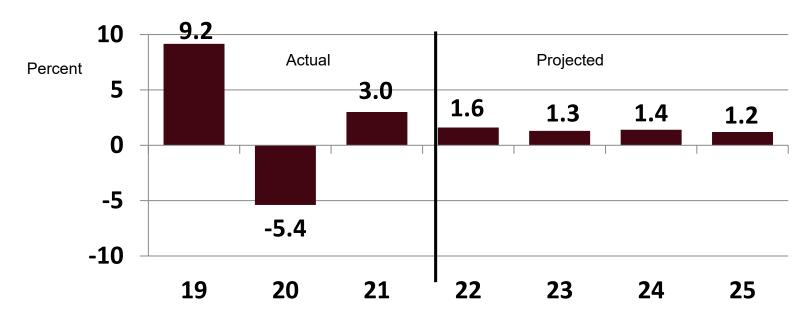


\*2021 data include starts through November only

Source: U.S. Census Bureau and Montana Dept. of Labor and Industry



# Growth in Nonfarm Earnings, Fergus County, 2019-2025



Source: BBER and U.S. Bureau of Economic Analysis