The Economic Outlook for Yellowstone County

Patrick M. Barkey, Director Bureau of Business and Economic Research University of Montana



Yellowstone County Profile

Indicator		Value	State Rank
Total Population, 2019		161,300	1
	Percent change since 2010	9.0%	9
	Median age	38.4	47
	Percent Aged 65 or Older	16.5%	
	Percent with Bachelors Degree or Higher (Age 25+)	32.1%	7
	Percent without Health Insurance Coverage, 2018	8.1%	53

Source: U.S. Census Bureau



Yellowstone County Profile

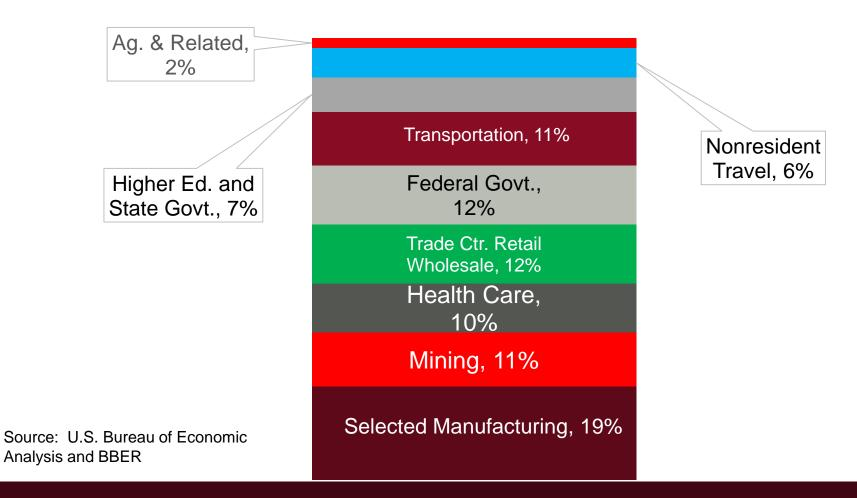
Indicator		Value	State Rank
Earnings per Job, 2019		\$56,008	7
C	Construction	\$66,145	6
N	Manufacturing	\$97,428	1
F	Retail Trade	\$35,129	13
	Transportation and Warehousing	\$65,772	15
	nformation	\$60,300	6

Source: U.S. Bureau of Economic Analysis



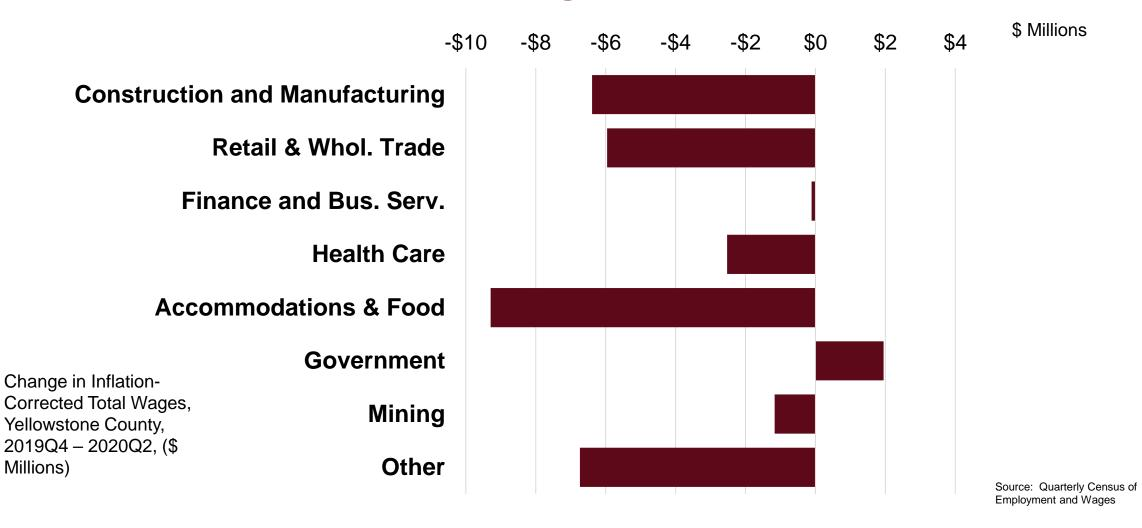
Drivers of Economic Activity

Percent Share of Income in Basic Industries, Yellowstone County





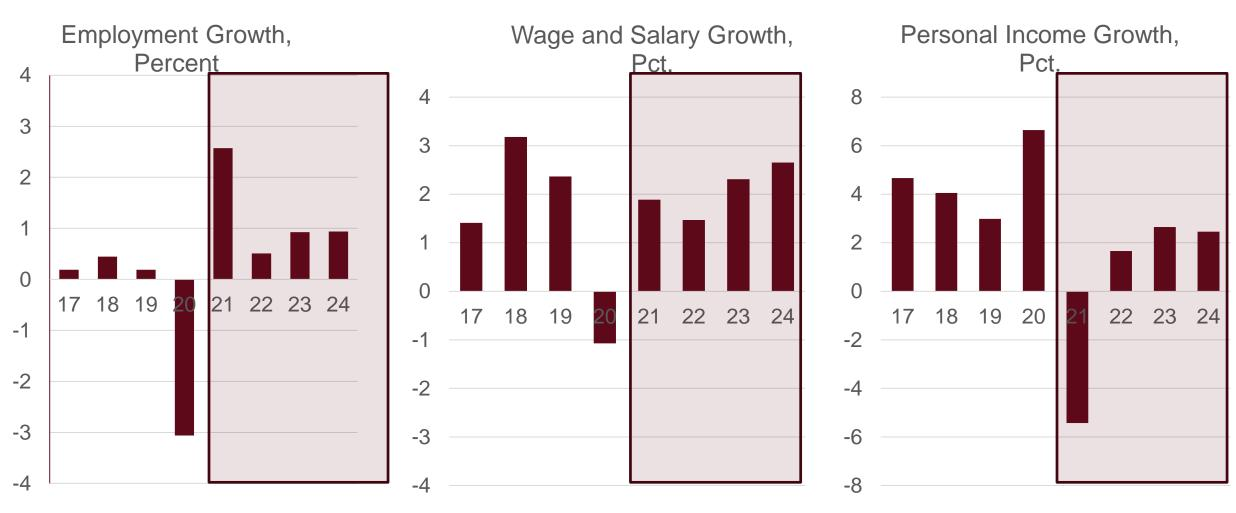
Covid-19 Declines in Wages Were Broad-Based





Yellowstone County's Recession Experience

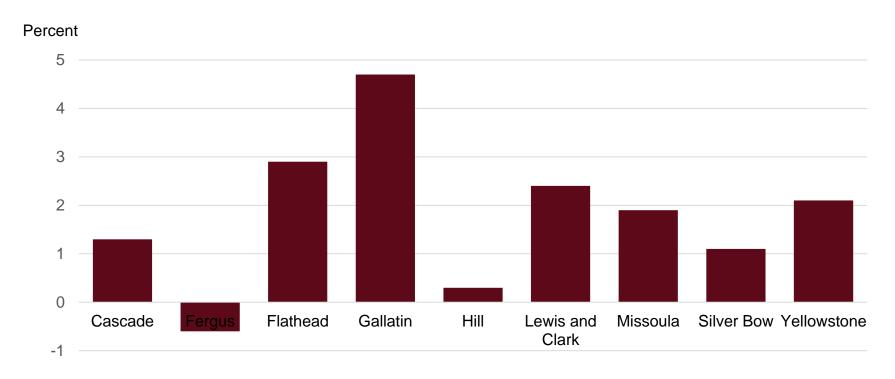
Employment, Wages and Salary and Income Growth, Actual and Forecast, Percent



Source: IHS Markit

Gallatin County Expected to Pace Growth

Average Growth in Nonfarm Earnings, 2022-24, Percent per Year



Source: Bureau of Business and Economic Research