The Economic Outlook for Silver Bow County

Patrick M. Barkey, Director Bureau of Business and Economic Research University of Montana



Silver Bow County Profile

Indicator	Value	State Rank
Total Population, 2019	34,915	8
Percent change since 2010	2.1%	27
Median age	40.0	44
Percent Aged 65 or Older	18.7%	
Percent with Bachelors Degree or Higher (Age 25+)	27.2%	18
Percent without Health Insurance Coverage, 2018	9.4%	45

Source: U.S. Census Bureau



Silver Bow County Profile

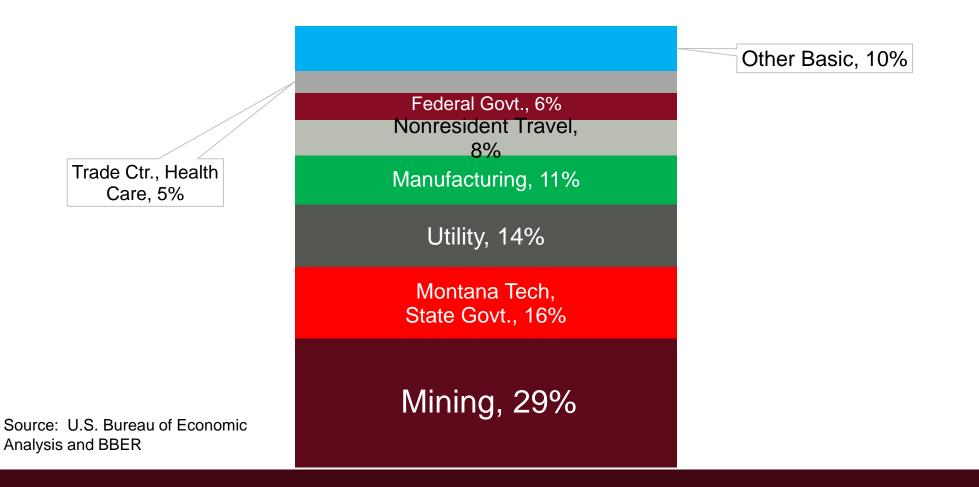
lr	ndicator	Value	State Rank
Earnings per Job, 2019		\$54,728	8
	Construction	\$49,296	21
	Manufacturing	\$64,475	3
	Retail Trade	\$54,629	2
	Proprietors Income	\$56,940	4
	Information	\$43,109	21

Source: U.S. Bureau of Economic Analysis



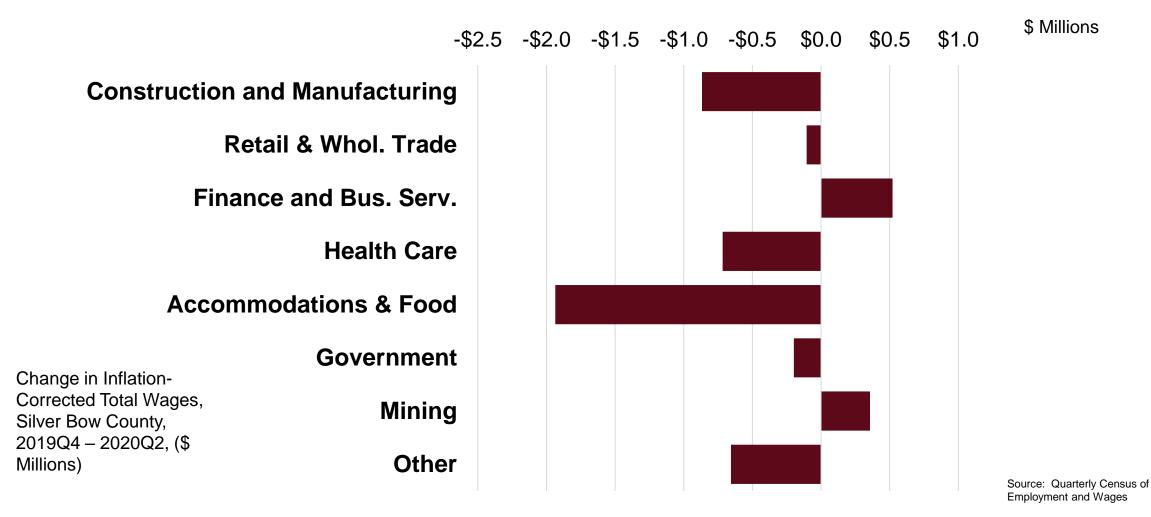
Drivers of Economic Activity

Percent Share of Income in Basic Industries, Silver Bow County





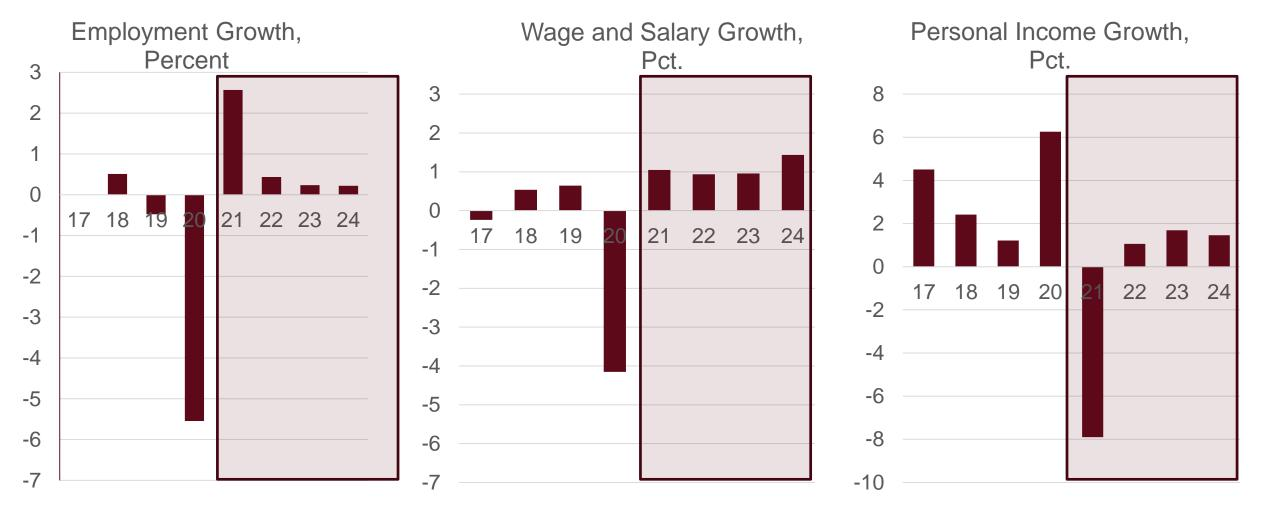
Covid-19 Declines in Wages Were Broad-Based





Silver Bow County's Recession Experience

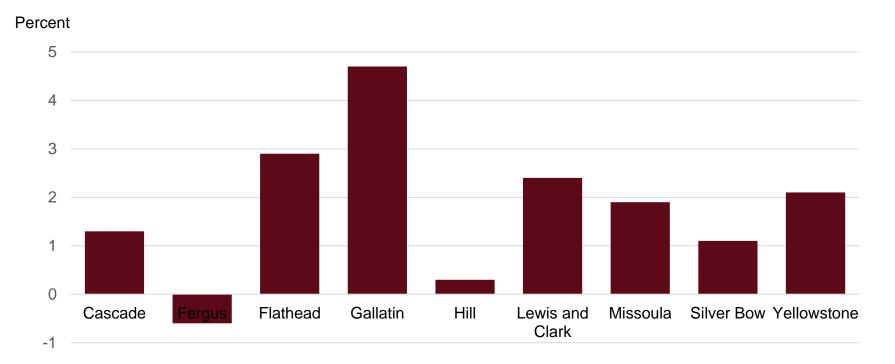
Employment, Wages and Salary and Income Growth, Actual and Forecast, Percent



Source: IHS Markit

Gallatin County Expected to Pace Growth

Average Growth in Nonfarm Earnings, 2022-24, Percent per Year



Source: Bureau of Business and Economic Research

