The Economic Outlook for Missoula and Ravalli Counties

Patrick M. Barkey, Director
Bureau of Business and Economic Research
University of Montana



Missoula County Profile

Indicator		Value	State Rank
Total Population, 2019		119,600	2
	Percent change since 2010	9.4%	8
	Median age	36.0	50
	Percent Aged 65 or Older	15.0%	
	Percent with Bachelors Degree or Higher (Age 25+)	43.0%	2
	Percent without Health Insurance Coverage, 2018	9.0%	49

Source: U.S. Census Bureau



Missoula County Profile

Ir	ndicator	Value	State Rank
E	arnings per Job, 2019	\$47,844	15
	Construction	\$61,749	11
	Manufacturing	\$46,002	12
	Retail Trade	\$37,900	11
	Forestry, Fishing and related	\$46,871	2
	Information	\$61,247	5

Source: U.S. Bureau of Economic Analysis



Ravalli County Profile

Indicator		Value	State Rank
Total Population, 2019		43,806	7
	Percent change since 2010	8.9%	10
	Median age	49.1	15
	Percent Aged 65 or Older	25.1%	
	Percent with Bachelors Degree or Higher (Age 25+)	27.8%	17
	Percent without Health Insurance Coverage, 2018	14.2%	15

Source: U.S. Census Bureau



Ravalli County Profile

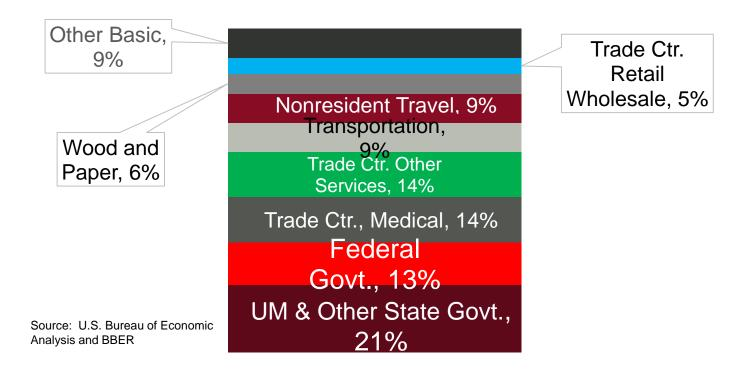
lr	ndicator	Value	State Rank
Earnings per Job, 2019		\$34,836	41
	Construction	\$42,807	30
	Manufacturing	\$36,169	15
	Retail Trade	\$26,105	34
	Transportation and Warehousing	\$61,806	19

Source: U.S. Bureau of Economic Analysis



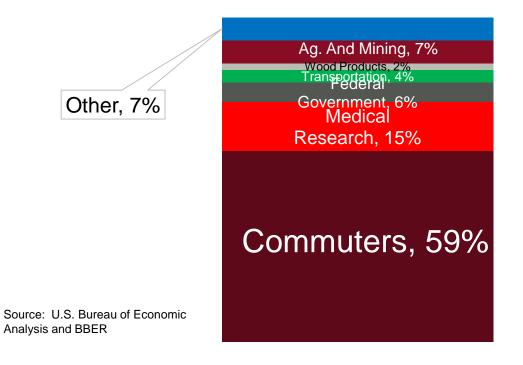
Drivers of Economic Activity

Percent Share of Income in Basic Industries, Missoula County

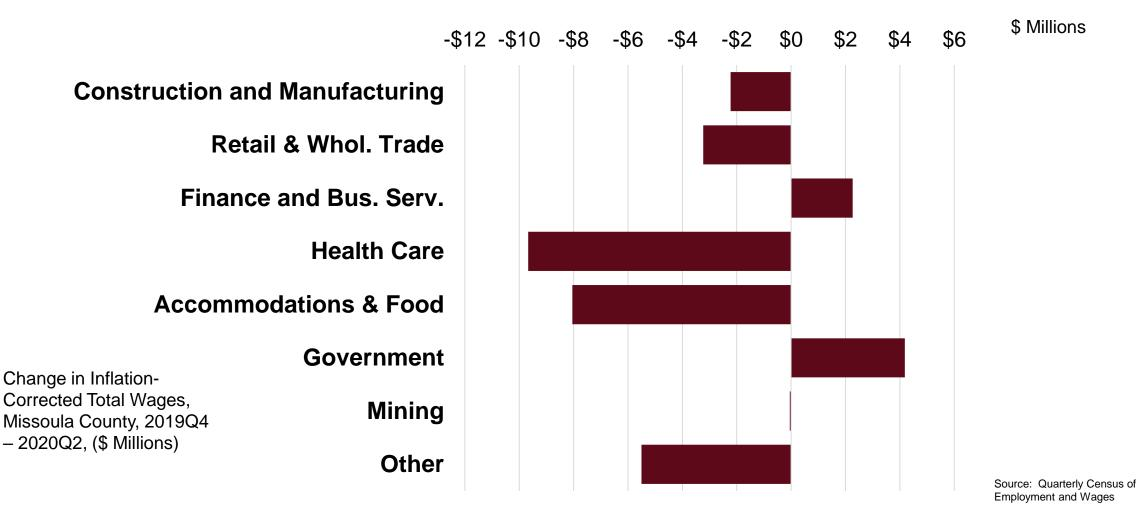


Drivers of Economic Activity

Percent Share of Income in Basic Industries, Ravalli County



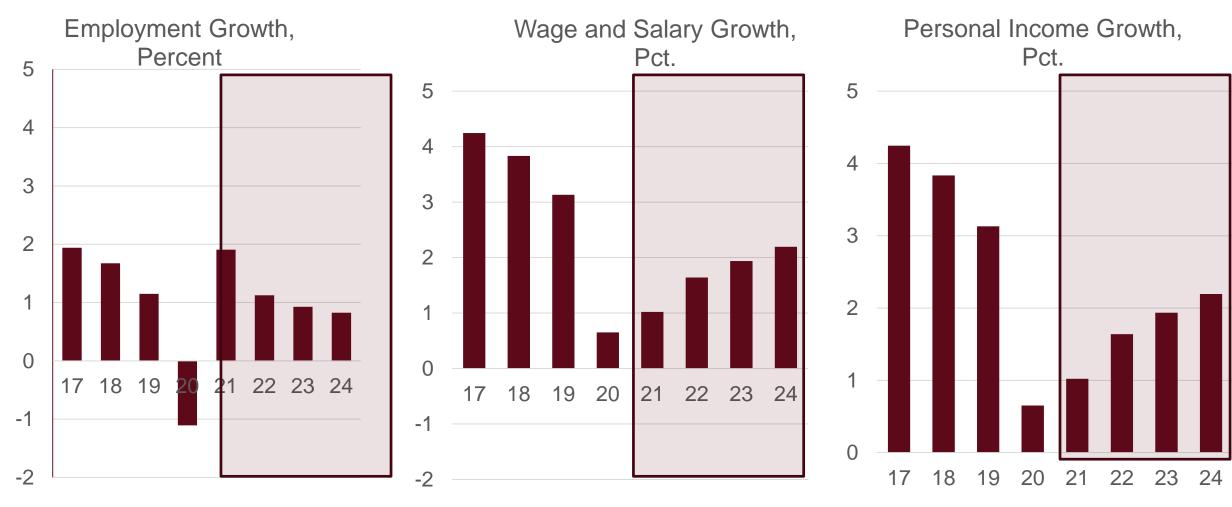
Covid-19 Declines in Wages Were Mixed





Missoula County's Recession Experience

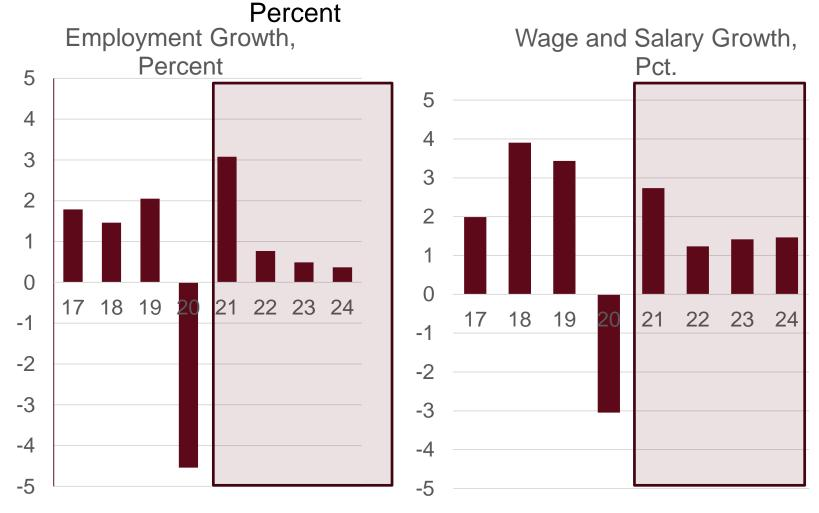
Employment, Wages and Salary and Income Growth, Actual and Forecast, Percent

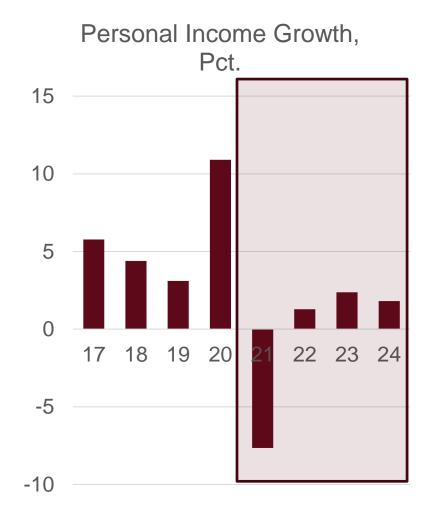


Source: IHS Markit

Ravalli County's Recession Experience

Employment, Wages and Salary and Income Growth, Actual and Forecast,

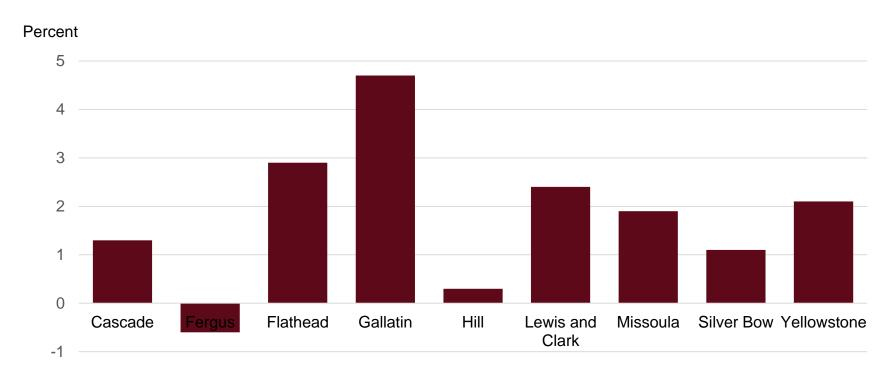




Source: IHS Markit

Gallatin County Expected to Pace Growth

Average Growth in Nonfarm Earnings, 2022-24, Percent per Year



Source: Bureau of Business and Economic Research