The Economic Outlook for Lewis and Clark County

Patrick M. Barkey, Director
Bureau of Business and Economic Research
University of Montana



Lewis and Clark County Profile

Indicator		Value	State Rank
Total Population, 2019		69,432	6
Percent change	since 2010	9.5%	7
Median age		40.8	42
Percent Aged 6	5 or Older	18.0%	
Percent with Ba Degree or High		40.1%	3
Percent without Insurance Cove		7.9%	54

Source: U.S. Census Bureau



Lewis and Clark County Profile

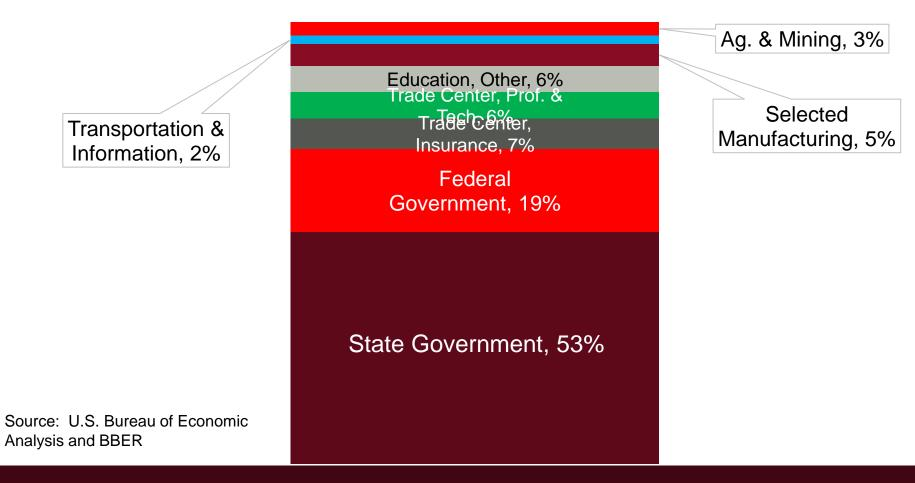
li	ndicator	Value	State Rank
Earnings per Job, 2019		\$51,685	10
	Construction	\$56,479	14
	Manufacturing	\$58,971	5
	Retail Trade	\$30,798	24
	Transportation and Warehousing	\$56,879	21
	Information	\$59,868	8

Source: U.S. Bureau of Economic Analysis



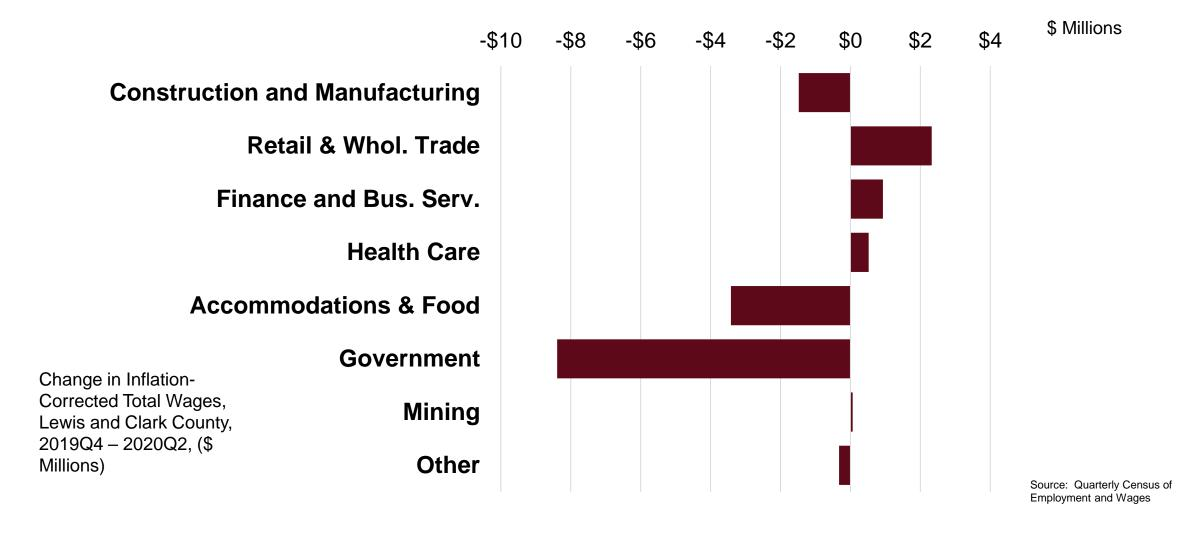
Drivers of Economic Activity

Percent Share of Income in Basic Industries, Lewis and Clark County





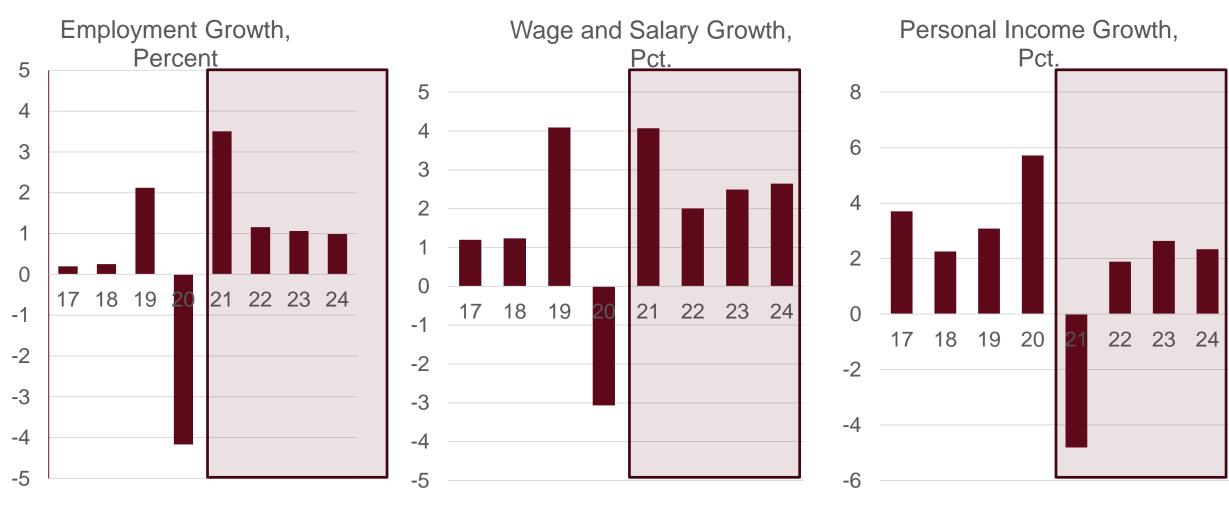
Government Declines Dominated Covid-19 Downturn





Lewis and Clark County's Recession Experience

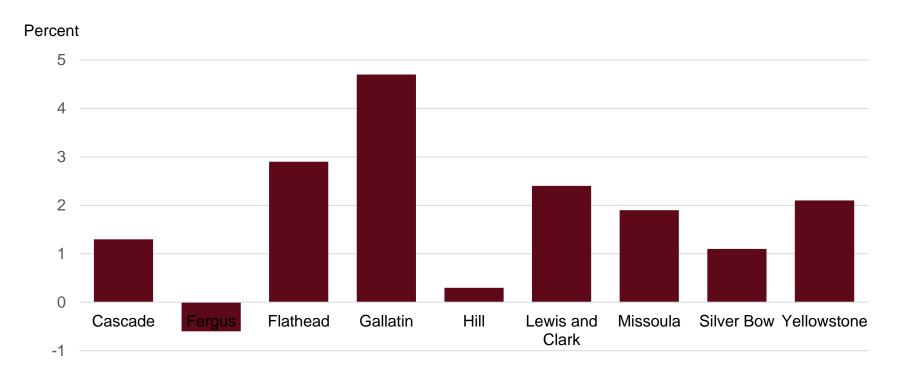
Employment, Wages and Salary and Income Growth, Actual and Forecast, Percent



Source: IHS Markit

Gallatin County Expected to Pace Growth

Average Growth in Nonfarm Earnings, 2022-24, Percent per Year



Source: Bureau of Business and Economic Research

