The Economic Outlook for Hill and Fergus Counties

Patrick M. Barkey, Director
Bureau of Business and Economic Research
University of Montana



Hill County Profile

Indicator		Value	State Rank
Total Population, 2019		16,484	12
P	ercent change since 2010	2.4%	24
M	ledian age	34.3	51
P	ercent Aged 65 or Older	14.5%	
	ercent with Bachelors egree or Higher (Age 25+)	25.4%	22
	ercent without Health surance Coverage, 2018	12.1%	25

Source: U.S. Census Bureau



Hill County Profile

Indicator		Value	State Rank
Earnings per Job, 2019		\$48,535	13
	Construction	\$54,266	17
	Manufacturing	\$21,000	31
	Retail Trade	\$32,837	18
	Information	\$74,103	1
	Transportation and Warehousing	\$110,421	4

Source: U.S. Bureau of Economic Analysis



Fergus County Profile

Indicator		Value	State Rank
Total Population, 2019		11,050	18
Percent change	since 2010	-4.6%	51
Median age		45.3	31
Percent Aged 65	or Older	23.2%	
Percent with Bac Degree or Highe		29.1%	14
Percent without Insurance Cover		12.7%	20

Source: U.S. Census Bureau



Fergus County Profile

Ir	ndicator	Value	State Rank
Earnings per Job, 2019		\$39,651	31
	Construction	\$74,792	1
	Manufacturing	\$53,040	9
	Retail Trade	\$30,435	26
	Proprietors Income	\$16,686	36
	Information	\$31,129	28

Source: U.S. Bureau of Economic Analysis



Drivers of Economic Activity

Percent Share of Income in Basic Industries, Hill County

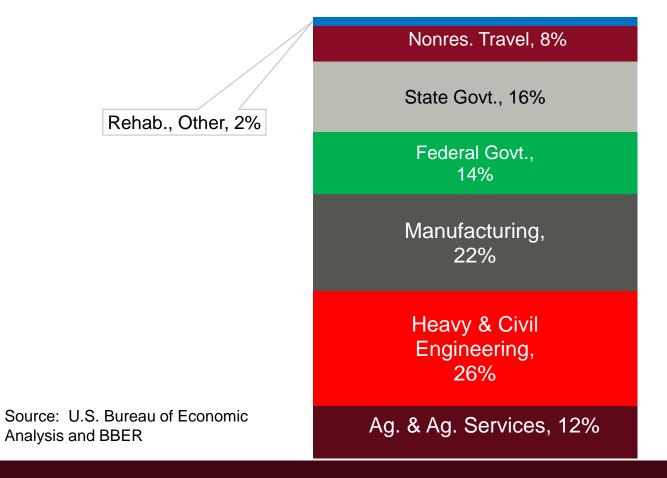
Telecommunications, 8% Fed. Govt., 13% State Govt., 12% Travel, Other, 5% Ag. & Related, 26% Railroad, 36%

Source: U.S. Bureau of Economic Analysis and BBER



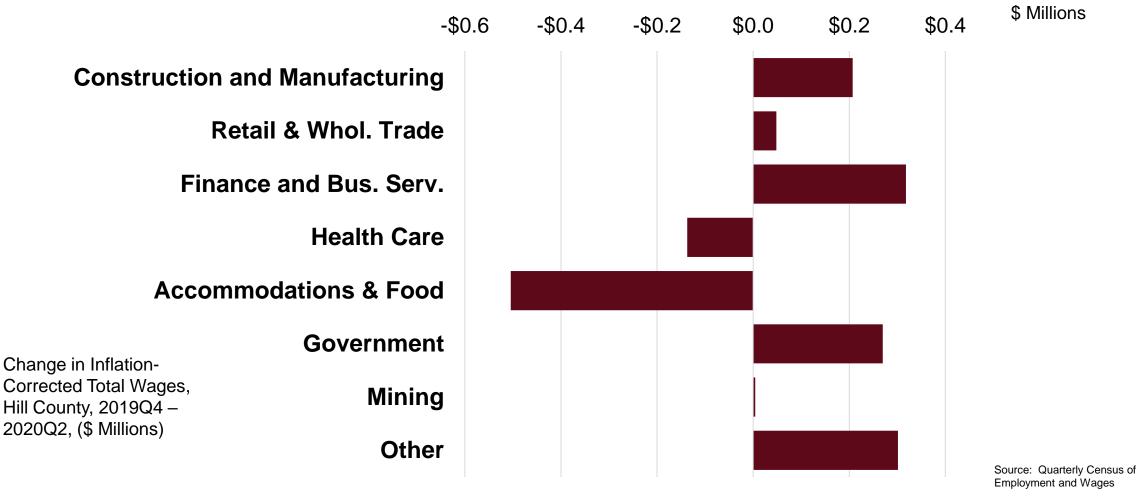
Drivers of Economic Activity

Percent Share of Income in Basic Industries, Fergus County





Hill County Covid-19 Declines Concentrated in Hotels and Restaurants



Covid-19 Declines in Wages Were Broad-Based in Fergus County

-\$1.6 -\$1.4 -\$1.2 -\$1.0 -\$0.8 -\$0.6 -\$0.4 -\$0.2 \$0.0 \$0.2

Construction and Manufacturing

Retail & Whol. Trade

Finance and Bus. Serv.

Health Care

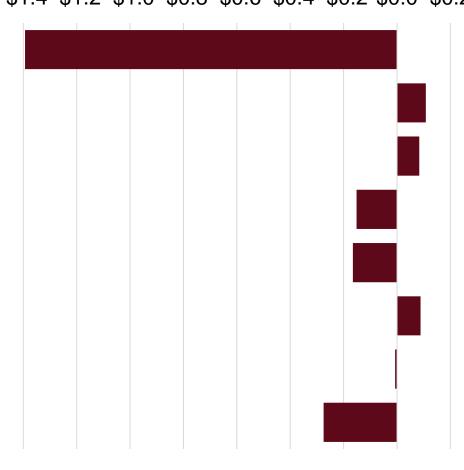
Accommodations & Food

Government

Change in Inflation-Corrected Total Wages, Fergus County, 2019Q4 – 2020Q2, (\$ Millions)

Mining

Other

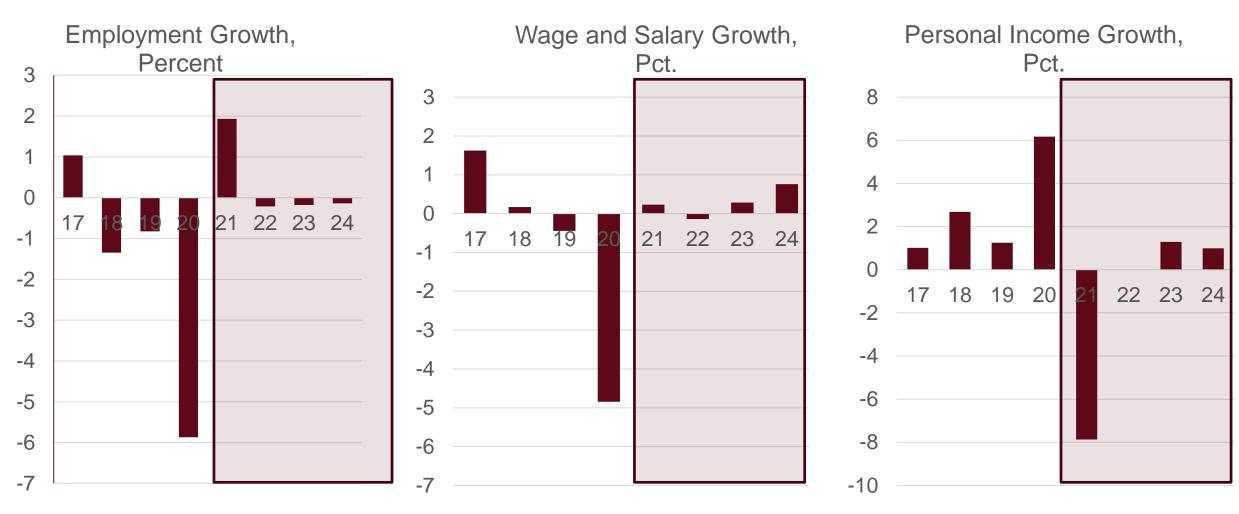


Source: Quarterly Census of Employment and Wages



Hill County's Recession Experience

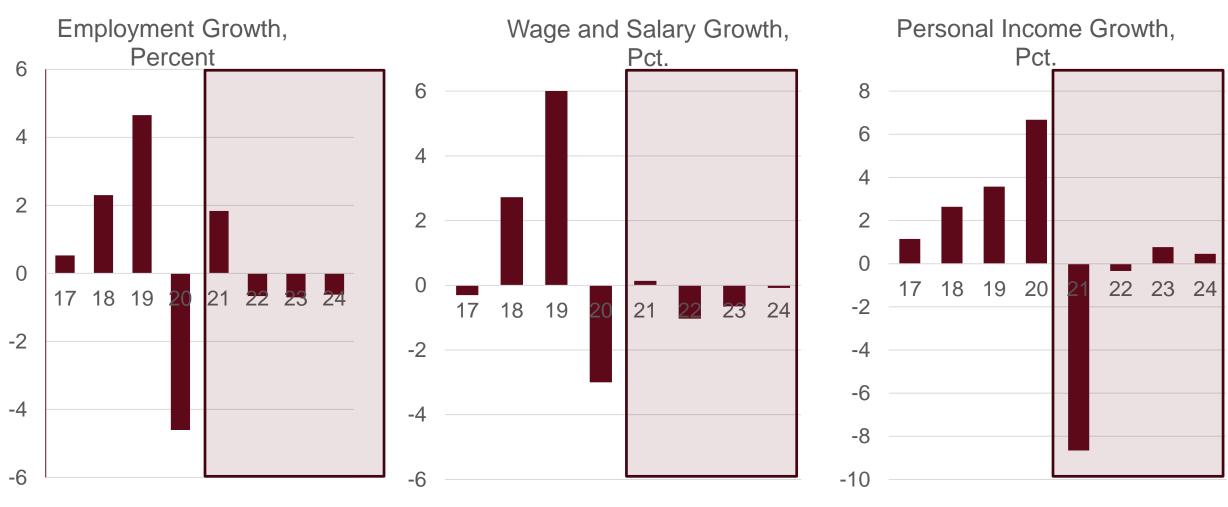
Employment, Wages and Salary and Income Growth, Actual and Forecast, Percent



Source: IHS Markit

Fergus County's Recession Experience

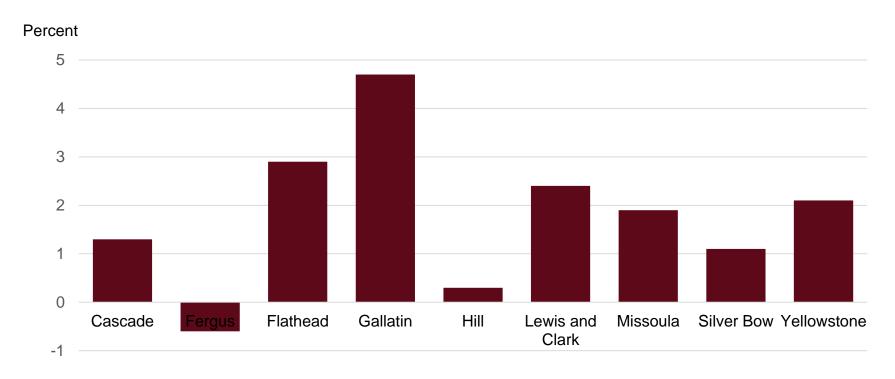
Employment, Wages and Salary and Income Growth, Actual and Forecast, Percent



Source: IHS Markit

Gallatin County Expected to Pace Growth

Average Growth in Nonfarm Earnings, 2022-24, Percent per Year



Source: Bureau of Business and Economic Research

