The Economic Outlook for Flathead County

Patrick M. Barkey, Director Bureau of Business and Economic Research University of Montana



Flathead County Profile

Indicator		Value	State Rank
Total Population, 2019		103,806	4
	Percent change since 2010	14.2%	2
	Median age	42.2	37
	Percent Aged 65 or Older	12.2%	
	Percent with Bachelors Degree or Higher (Age 25+)	31.0%	10
	Percent without Health Insurance Coverage, 2018	9.8%	42

Source: U.S. Census Bureau



Flathead County Profile

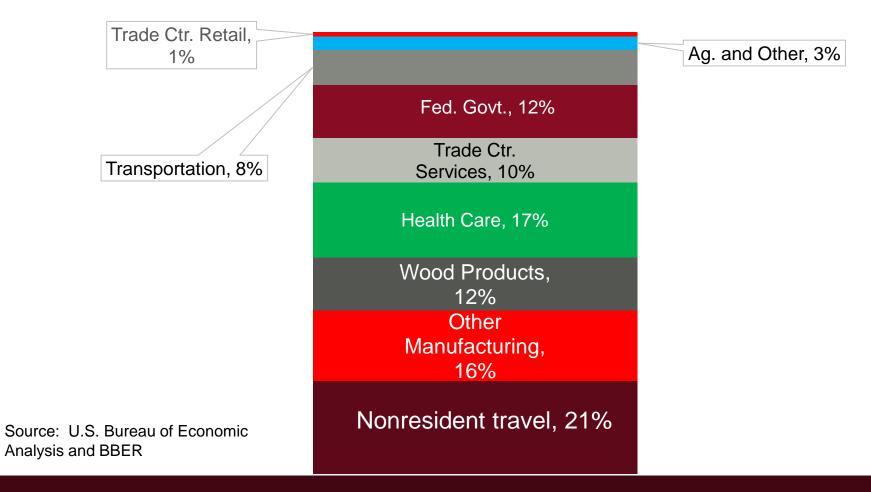
lr	ndicator	Value	State Rank
E	arnings per Job, 2019	\$44,333	20
	Construction	\$48,502	23
	Manufacturing	\$56,852	6
	Retail Trade	\$33,416	17
	Mining	\$37,341	21
	Information	\$43,560	19

Source: U.S. Bureau of Economic Analysis



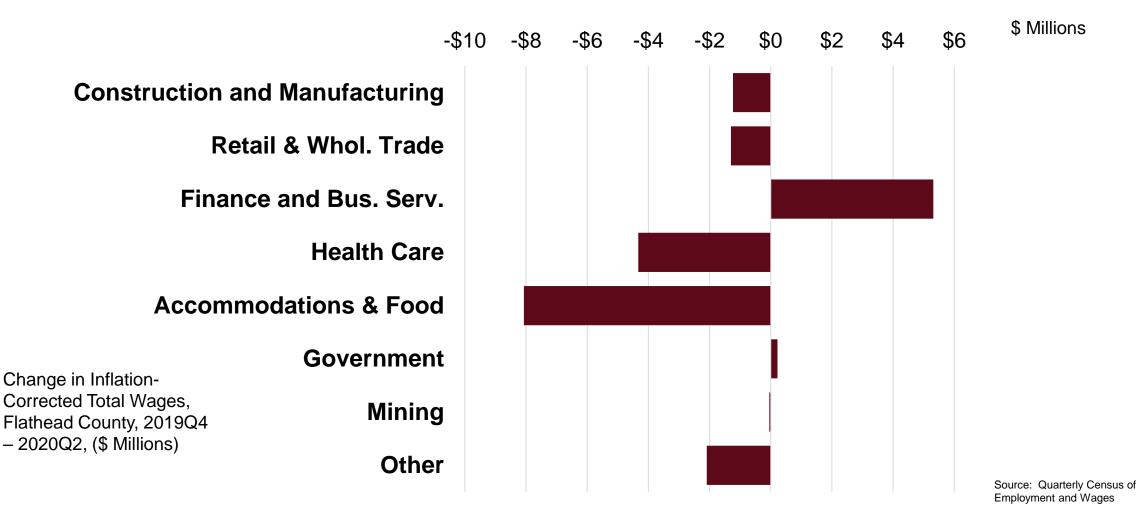
Drivers of Economic Activity

Percent Share of Income in Basic Industries, Flathead County





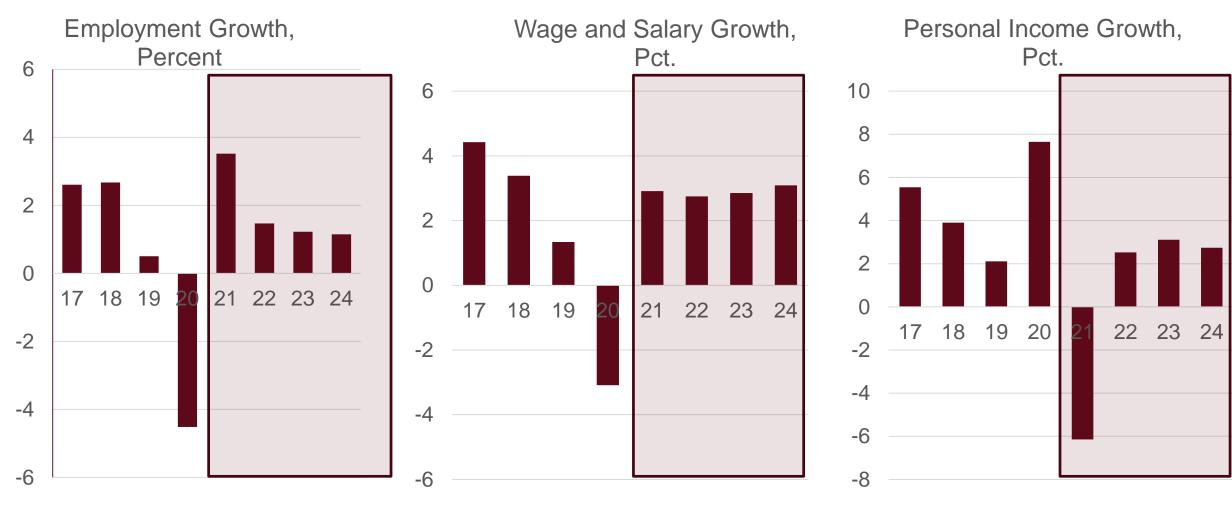
Covid-19 Declines in Wages Were Broad-Based





Flathead County's Recession Experience

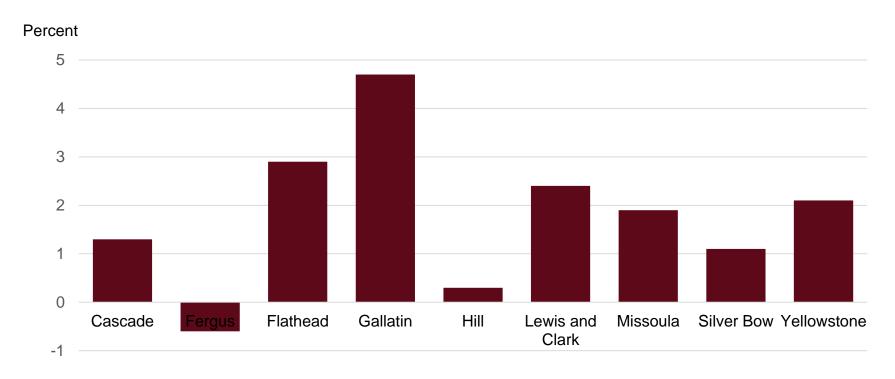
Employment, Wages and Salary and Income Growth, Actual and Forecast, Percent



Source: IHS Markit

Gallatin County Expected to Pace Growth

Average Growth in Nonfarm Earnings, 2022-24, Percent per Year



Source: Bureau of Business and Economic Research