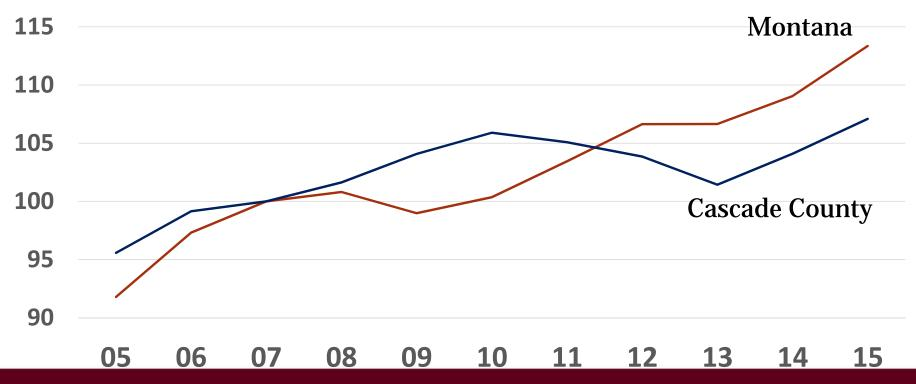


Real Nonfarm Earnings, Cascade County vs. Montana Index, 2007 = 100

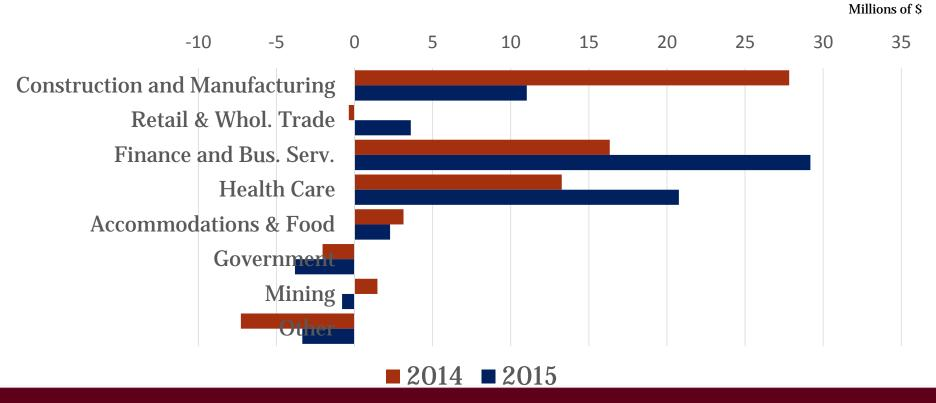




Source: U.S. Bureau of Economic Analysis

Two Consecutive Years of Improved Earnings Growth

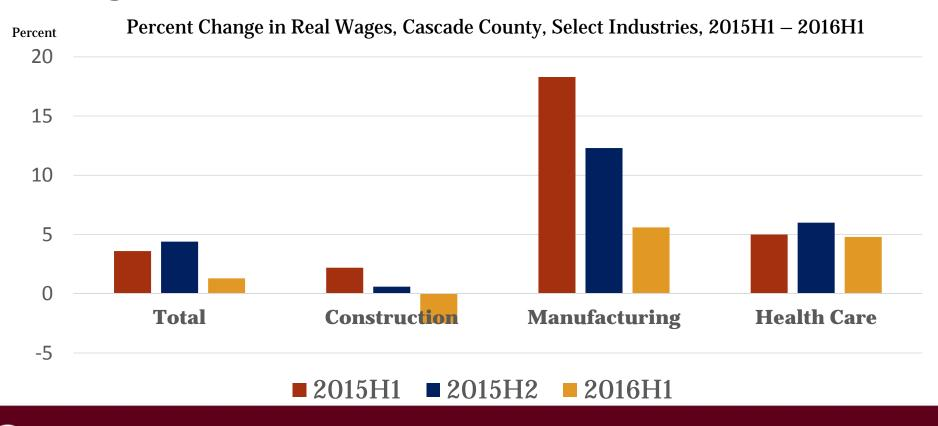
Growth in Real Nonfarm Earnings, Cascade County, 2014-15, Millions of Dollars





Source: U.S. Bureau of Economic Analysis

Wage Growth Indicates a 2016 Slowdown

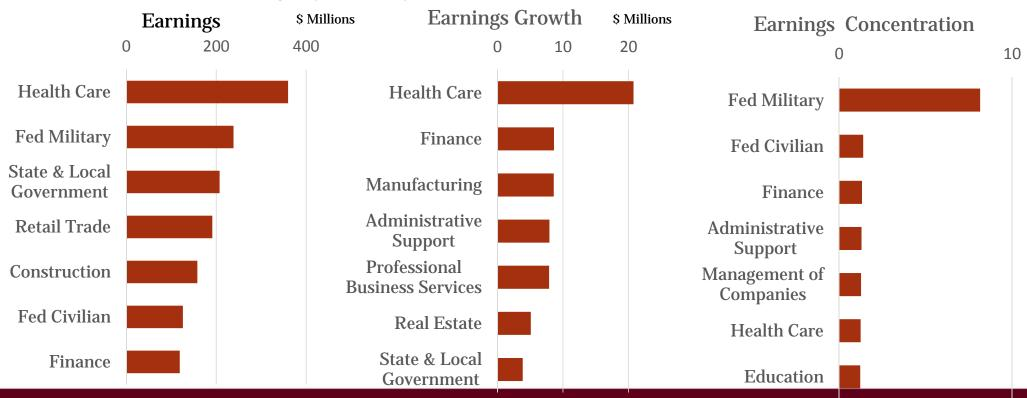




Source: U.S. Bureau of Labor Statistics, Quarterly Census of Employment and Wages

What Drives the Cascade County Economy?

Earnings by Industry, 2015, Millions of Real Dollars





Source: U.S. Bureau of Economic Analysis

Great Falls Region – Top 10 Industries by Employment Concentration

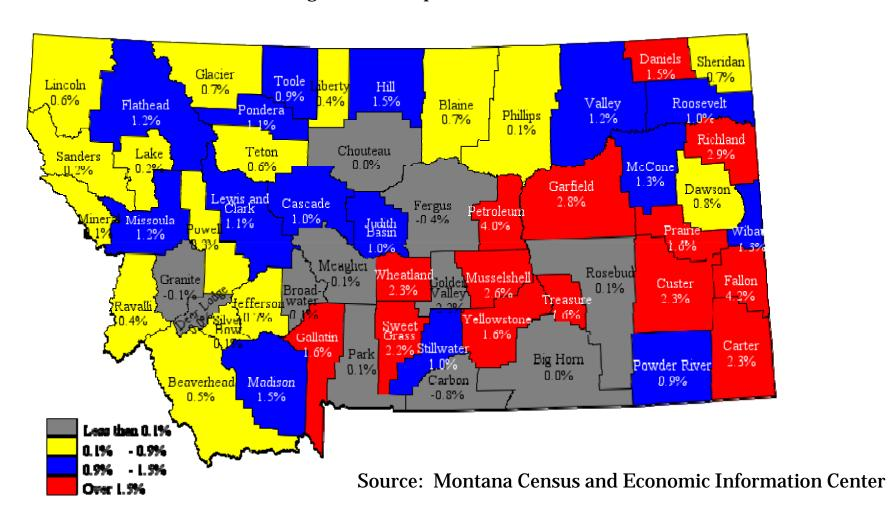
NAICS	Industry	Establishments	Employment	Wages (\$ mill.)
928	National Security and International Affairs	5	904	\$49.8
523	Securities, Commodity Contracts, and Other Financial Investments and Related Activities	35	345	\$34.5
316	Leather and Allied Product Manufacturing	3	Х	x
517	Telecommunications	15	408	\$22.2
488	Support Activities for Transportation	18	274	\$13.1
515	Broadcasting (except Internet)	8	166	\$6.5
311	Food Manufacturing	16	397	\$20.3
624	Social Assistance	102	1585	\$30.4
448	Clothing and Clothing Accessories Stores	48	390	\$5.9
452	General Merchandise Stores	20	1586	\$34.0



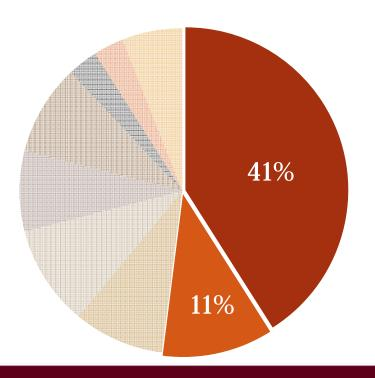
Source: Quarterly Census of Employment and Wages

Population Growth Since 2010 Reveals Changing Growth Patterns

Average Annual Population Growth, 2011-15



Outlook for Key Industries



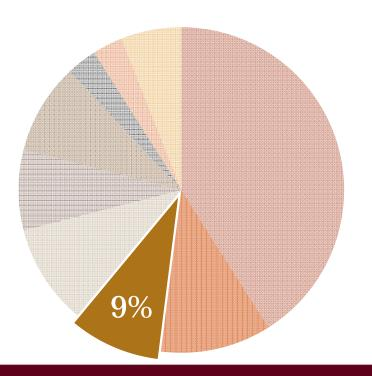
Malmstrom AFB and Federal Civilian:

Declines in recent years



Composition of Earnings in Cascade County's Basic Industries, 2014-16 Source: BBER and U.S. Bureau of Economic Analysis

Outlook for Key Industries

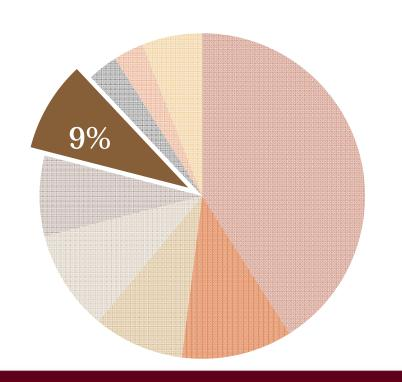


Health Care:

Will recent surge in growth continue?



Outlook for Key Industries

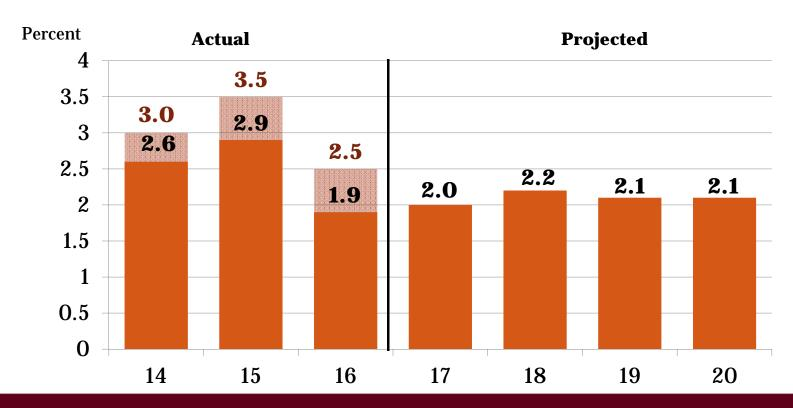


Manufacturing:

Recent strong expansion



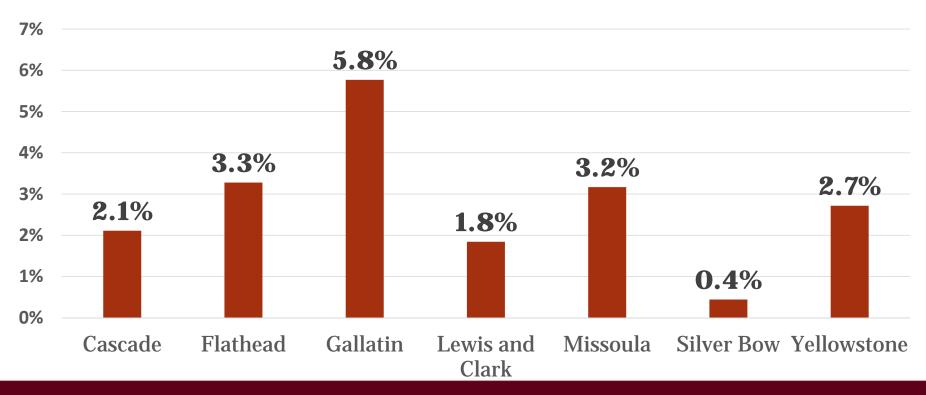
Growth in Nonfarm Earnings, Cascade County, 2014-2020





Source: BBER and U.S. Bureau of Economic Analysis

Average Projected Growth in Real Nonfarm Earnings, Percent, 2017-2020





Source: Bureau of Business and Economic Research

Questions?

